

FOOTBALL



UE ATHLETICS COMMUNICATIONS Mackey Arena, Room 2235 / 900 John R. Wooden Dr. / West Lafayette, Ind. 47907

GAME FOUR

Purdue at Maryland

Saturday, Oct. 1, 2016, 3:30 ET Maryland Stadium (54,000) College Park, Maryland

THE BROADCASTS

TV: Big Ten Network Joe Beninati, Play-by-Play J Lehman, Analyst

RADIO: Purdue Sports Network Tim Newton, Play-by-Play Pete Quinn, Analyst Kelly Kitchel, Sideline Rob Blackman, Producer Scott Fenstermaker, Engineer

SIRIUS: Channel 135 / XM: Channel 195 TuneIn.com

SCHEDULE/RESULTS

Date	Opponent	TV	Result
Sept. 3	Eastern Kentucky	ESPNews	W 45-24
Sept. 10	Cincinnati	BTN	L 20-38
Sept. 24	Nevada	ESPNews	W 24-14
0ct. 1	at Maryland	BTN	3:30
Oct. 8	at Illinois	BTN	3:30
Oct. 15	lowa	TBA	Noon
Oct. 22	at Nebraska	TBA	TBA
Oct. 29	Penn State	TBA	TBA
Nov. 5	at Minnesota	TBA	TBA
Nov. 12	Northwestern	TBA	TBA
Nov. 19	Wisconsin	TBA	TBA
Nov. 26	at Indiana	TBA	TBA

KEY NUMBER



Purdue's offense ranks second in the country in third-down conversions. The Boilermakers have converted on 29 of 49 occasions (.592).

ATHLETICS COMMUNICATIONS

Assoc. Director, Football Matt Rector
Rector@Purdue.edu
Assoc. Director, Secondary FB. Matt Staudt
mstaudt@Purdue.edu
WebsitePurdueSports.com
Facebook Facebook.com/PurdueFootball
Twitter@BoilerFootball
Instagram@BoilerFootball

Boilermakers head to Maryland for first road game of 2016

The game is Purdue's first in the Old Line State since 1944.

»GAME THEMES

- Purdue and Maryland meet for their first regular-season meeting in series history.
- The Boilermakers and Terrapins have played just once previously, with Maryland beating Purdue 24-7 in the 2006 Champs Sports Bowl.
- Purdue makes its first trip to the state of Maryland since 1944 when the 14thranked Boilermakers fell to No. 3 Navy 32-0 in Baltimore.
- Purdue also played in the Old Line State in 1926 when it lost at Navy 17-13.
- Purdue is coming off a 24-14 win over Nevada, while Maryland is coming off a bye week.
- Saturday's game is the first Big Ten game of the season for both teams.
- Maryland is one of Purdue's three Big Ten crossover games (also Oct. 29 vs. Penn State and Nov. 26 at Indiana).
- The Boilermakers exit September with a winning record for the first time since 2012.
- David Blough is looking to tie a program record with three consecutive 300-yard passing games, while Markell Jones is looking to become the first Boilermaker running back with backto-back 100-yard rushing games since Akeem Shavers in 2012.

»PROGRAM WIN 600

- The Boilermakers' win over Nevada was No. 600 in program history.
- Here's a look at some of Purdue's milestone wins.

Win	Date	Opponent, Score
1	9/16/1889	vs. DePauw, 34-10
<u>100</u>	10/4/1913	vs. Wabash, 26-0
200	10/31/1936	at Carnegie Tech, 7-6
300	9/23/1961	at Washington, 13-6
400	10/14/1978	vs. Ohio State, 27-16
500	11/21/1998	vs. Indiana, 52-7
<u>600</u>	9/24/2016	vs. Nevada, 24-14

TEAM COMPARISON



Record 2-1	
ConferenceBig Ten	ConfBig Ten
Pts/Gm29.7	Pts/Gm41.0
Opp Pts/Gm25.3	Opp Pts/Gm 17.0
Rush Yds/Gm176.7	Rush Yds/Gm266.7
Pass Yds/Gm317.3	
Total Def/Gm387.7	Total Def/Gm365.3
Ret. Starters O/D 10/9	Ret. Starters O/D7/5
Last: Nevada, W 24-14	Last:at UCF, W 30-24 (OT)

TEAM STAT LEADERS

PASSING	PASSING
# 11 David Blough	#11 Perry Hills
78-130, 946 yards, 5	37-60, 463 yards, 3 TD,
TD, 7 INT	0 INT
RUSHING	RUSHING
#8 Markell Jones	#23 Lorenzo Harrison
61-316, 2 TD, 5.2 AVG	32-208, 3 TD, 6.5 AVG

61-316, 2 TD, 5.2 AVG

RECEIVING

RECEIVING #1 D.J. Moore 12-209, 2 TD, 17.4 YPC

#5 Domonique Young 19-232, 1 TD, 12.2 YPC

DEFENSE DEFENSE #4 Ja'Whaun Bentley #2 Shane Cockerille 24 tkls, 14 solo, PBU, 2 TFL 25 tkls, 10 solo, 2.0 TFL

THE SERIES

Maryland is 1-0 against Purdue with the lone meeting coming in the 2006 Champs Sports Bowl. Maryland won that game 24-7 in Orlando, Florida.

POSTGAME MEDIA INFO

The Purdue locker room will remain closed following all football games. Media should request players through Matt Rector of the Purdue Athletics Communications staff during the fourth quarter.

Purdue head coach Darrell Hazell and four selected players will be available in the designated media room. Assistant coaches will not be available.





GAME NOTES - at MARYLAND

MEDIA AVAILABILITY						
Monday	<u>Tuesday</u>	<u>Wednesday</u>	<u>Thursday</u>	<u>Saturday</u>	<u>Sunday</u>	<u>Monday</u>
12:30 p.m. ET Head coach Darrell Hazell in his office in Mollenkopf Athletic Center (in-person only)	Noon - 12:45 ET Coach Hazell press conference and teleconference in All-American Dining Room* 1:20 ET Coach Hazell on B1G Conference Call After Practice Requested assistant coaches and players (limit six players) *Out-of-town media request teleconference number from Matt Rector	After Practice Coach Hazell and requested assistant coaches and players (limit six players)	No availability - Coach Hazell Radio Show at 6 p.m. at Stacked Pickle Friday No availability	GAME DAY 3:30 p.m. ET Purdue at Maryland Postgame Coach Hazell and four requested play- ers in the interview room	No availability	12:30 p.m. ET Head coach Darrell Hazell in his office in Mollenkopf Athletic Center (in-person only)

»UNDER CENTER: DAVID BLOUGH

- David Blough was named the starting quarterback Aug. 22 after starting eight games last season.
- Blough, a third-year sophomore, has appeared in 13 games and has completed 247 of 423 passes (.584) for 2,520 yards with 15 touchdowns and 15 interceptions.
- Blough is Purdue's sixth different opening-day starting quarterback in the last six years. No Purdue quarterback has started the season opener in consecutive years since Curtis Painter in 2006, 2007 and 2008.

»Opening-Day Starters

2016: David Blough, So.
2015: Austin Appleby, Jr.
2014: Danny Etling, So.
2013: Rob Henry, 5th
2012: Robert Marve, 6th
2011: Caleb TerBush, Jr.
2010: Robert Marve, Jr.
2009: Joey Elliott, 5th
2008: Curtis Painter, 5th

• Blough started eight of the last nine games in 2015, missing only the Indiana game after he was knocked out of the lowa game with a concussion.

»List of Recent Consecutive QB Starts 2016: David Blough 3

- Blough has started 11 games in his career.
- Since Curtis Painter started 41 games for Purdue from 2005 to 2008, nine different quarterbacks have started at least one game for the Boilermakers.

»Career Starts Since 2005

Curtis Painter (2005	-08) 41
Caleb TerBush (2011	1-12) 20
Joey Elliott (2009)	12
Danny Etling (2013-	14) 12
Austin Appleby (20	14-15) 11
Rob Henry (2010, 20	<u>) 11) 11</u>
David Blough (2015	-pres.) 11
Robert Marve (2010) <u>, 2012) 10</u>
Justin Siller (2008, 2	.010) 4
Sean Robinson (201	0) 1

- Blough's first start came last season against Bowling Green. He went 29 for 39 for 340 yards and two touchdowns, while also rushing for 11 yards and a score.
- Blough became the 20th quarterback in Purdue history to throw for at least 300 yards in a game.

»BLOUGH BY THE NUMBERS

»Career-high yards: 401 vs. Cincinnati »Career-high TD passes: 4 vs. Nebraska »Career-high attps.: 57 vs. Cincinnati »Career-high comps.: 32 vs. Cincinnati »Career-high rushing TDs: 2 vs. EKU »Record: 3-8

- Blough was 25 of 43 for 245 yards, a touchdown and an interception in the season opener against Eastern Kentucky.
- The 25 completions put him on Purdue's top-20 career list for the first time.
- He had a career day against Cincinnati,

DARRELL HAZELL FILE



Darrell Hazell was named the 35th head coach in Purdue football history on Dec. 5, 2012. He signed a sixyear contract with the Boilermakers. Hazell is in his fourth year at

Purdue after spending two seasons as the head coach at Kent State.

Hazell (HAY-zull) was named the 2012 Mid-American Conference Coach of the Year after leading Kent State to arguably its most sucessful season ever, with an 11-3 record and MAC East Division championship. The 11 wins set a school record.

Prior to his time at Kent State, Hazell spent seven seasons at Ohio State, where he served as an assistant head coach and wide receivers coach under Jim Tressel. Hazell has spent 30 years in the college coaching ranks, and has previous stints as Rutgers (2001-03), West Virginia (1999-2000), the U.S. Military Academy (1997-98), Western Michigan (1995-96), Pennsylvania (1992-94), Eastern Illinois (1988) and Oberlin (1986-87, 1989-91).

Hazell graduated in 1986 from Muskingum College with a B.A. in speech communications and business. He was a three-time all-conference selection as a wide receiver and an All-American as a senior.

A native of Cinnaminson, New Jersey, Hazell (born April 14, 1964) and Annmarie have a son, Kyle.

CONFERENCE ROAD OPENERS

Darrell Hazell is looking for his second win in three years in the first conference road game of the year. Purdue beat Illinois 38-27 in 2014, before falling at No. 2 Michigan State 24-21 last year.





GAME NOTES - at MARYLAND

PURDUE FOOTBALL QUICK FACTS

LocationWest Lafayette, Indiana FoundedMay 6, 1869 ConferenceBig Ten ColorsOld Gold and Black NicknameBoilermakers PresidentMitchell E. Daniels, Jr. Athletics DirectorMike Bobinski
First Season1887All-Time Record600-546-48All-Time Big Ten Record322-382-32First Team All-Americans45 players, 51 timesFirst Team All-Big Ten132 players, 171 timesBowl Appearances17Bowl Wins9
Head CoachDarrell Hazell Alma MaterNuskingum, 1986 Career Record (Years)24-40 (Sixth) Purdue Record (Years)8-31 (Fourth)
2015 Record2-10 2015 Big Ten Record/Finish1-7/Seventh (West) 2015 Bowl GameNone

2015 Bowl GameNone 2015 Bowl Result.....N/A

BIG TEN STANDINGS

WEST					
School	Big Ten	Overall			
Nebraska	1-0	4-0			
Wisconsin	1-0	4-0			
Iowa	1-0	3-1			
Minnesota	0-0	3-0			
Purdue	0-0	2-1			
Illinois	0-0	1-2			
Northwestern	0-1	1-3			
	EAST				
School	Big Ten	Overall			
Michigan	1-0	4-0			
Maryland	0-0	3-0			
Ohio State	0-0	3-0			
Indiana	0-0	2-1			
Michigan State	0-1	2-1			
Penn State	0-1	2-2			
Rutgers	0-1	2-2			

NCAA TEAM RANKINGS

Purdue vs. Maryland 2016 Stats

2010 5000		
Rushing Offense	<u>PUR</u> 68	
Passing Offense	21	102
Total Offense	26	45
Scoring Offense	69	29
Rushing Defense	80	68
Pass Efficiency Defense		
Total Defense		
Scoring Defense	60	22
Net Punting Punt Returns		
Kickoff Returns		
Turnover Margin		
Time of Possession	45	75

Purdue and Maryland's ranks are among the 128 FBS teams.



completing 32 of 57 passes for 401 yards.

- Blough has 78 completions in 130 attempts for 946 yards, five touchdowns and seven interceptions this season.
- His 21 completions against Nevada moved him from 20th to 18th on the career completions list.

»Purdue Career Completions	
12. Joey Elliott (2006-09)	294
Robert Marve (2010-12)	294
14. Brandon Kirsch (2002-05)	292
15. Caleb TerBush (2009-12)	283
16. Austin Appleby (2013-15)	268
17. Dale Samuels (1950-52)	259
18. David Blough (2015-pres.)	247
19. Len Dawson (1954-56)	243
20. Danny Etling (2013-14)	238
21. Bob DeMoss (1945-48)	191

- Blough has 423 career pass attempts, which makes him eligible for the career completion percentage list in Purdue history (min. 300 attempts).
- He is currently ninth in program history, completing 58.4 percent of his passes.
- Blough rushed for two touchdowns in the season opener against Eastern Kentucky, a career high. He now has six career rushing touchdowns.
- Blough is nearing the top-20 lists for passing attempts and passing yards.

»Purdue Career Passing Attempts

15. Joey Elliott (2006-09)	<u>482</u>
16. Caleb TerBush (2009-12)	476
<u>17. Robert Marve (2010-12)</u>	461
<u>18. Len Dawson (1954-56)</u>	452
<u>19. Mark Vitali (1974-76)</u>	444
20. Bob DeMoss (1945-48)	432
David Blough (2015-pres.)	423

»Purdue Career Passing Yards

16. Caleb TerBush (2009-12)	3,077
<u>17. Mark Vitali (1974-76)</u>	2,918
18. Robert Marve (2010-12)	2,884
<u>19. Austin Appleby (2013-15)</u>	2,777
20. Bob DeMoss (1945-48)	2,759
David Blough (2015-pres.)	2,520

- Blough threw for at least 300 yards against Cincinnati and Nevada, making him the first Purdue quarterback with back-to-back 300-yard passing games since Joey Elliott in 2009 (367 at Michigan; 373 at Michigan State).
- Blough is trying to become just the fifth quarterback in Purdue history to have three straight 300-yard passing games.
- Blough is looking for his first road win as a starting quarterback.
- Blough has three 300-yard passing games in his career, which ties him for

eighth-most in school history.

- Blough leads the Big Ten in total offense per game with 334.3 yards per game. That figure ranks 19th in the country.
- He is 16th in the country with 315.3 passing yards per game, which is second in the Big Ten.
- He is ninth in the country with 26.0 completions per game.

»FIRST(S) AND 10

- David Blough is first in the Big Ten with 26.0 completions per game.
- Purdue is first in the Big Ten in third-down conversion offense. The Boilermakers convert 59.2 percent of their third-down opportunities.
- The Boilermakers are first in the Big Ten in fewest penalties per game with 2.67 per contest.
- Purdue is first in the Big Ten allowing just 0.33 sacks per game.
- Purdue's first scoring drive against Nevada was 15 plays, spanning 6:50. That is the first 15-play scoring drive since Sept. 6, 2014, against Central Michigan and first scoring drive of at least as long since Oct. 4, 2014, against Illinois.
- Purdue has 79 first downs through its first three games, an average of 26.3 per game.
- Against Nevada, Purdue had its first 300-yard passer and 100-yard rusher in the same game since Sept. 7, 2013, against Indiana State. Blough threw for 300 yards and Markell Jones rushed for 124.
- The Boilermakers held Nevada scoreless in the second half. That's the first time Purdue has done so since Sept. 1, 2012, against Eastern Kentucky.
- Brian Lankford-Johnson had his first career kickoff return against Nevada. It went for 45 yards, which is the first time the Boilermakers have had one at least that long since Nov. 16, 2013, when Raheem Mostert had a 100-yard return for a touchdown.
- Evan Panfil picked up his first sack of the season against Nevada. He finished the game with 2.0 sacks and 4.0 tackles for loss.

»GAME THREE REWIND

- Purdue knocked off Nevada 24-14.
- David Blough passed for 300 yards and two touchdowns, with one interception.
- Markell Jones had his second 100-yard rushing game of the season, finishing the day with 22 carries for 124 yards.
- After not losing a fumble through the first two games of the year, the



»FRESHMAN NUMBERS

- Markell Jones led the team in rushing last season with 168 carries for 875 yards and 10 touchdowns. The 875 yards are the most ever by a Purdue freshman.
- Jones ran for 157 yards and two touchdowns at No. 2 Michigan State last year. That is the most singlegame yardage by a true freshman in program history. That was his first career start.
- Jones' 10 rushing touchdowns were the most by a Boilermaker since 2008, when Kory Sheets had 16, and rank tied for 15th-most in a season in program history.

»RANKINGS

- Jones is one of just two B1G running backs back this year who rushed for 10+ touchdowns in 2015. Jones had 10, MSU's LJ Scott had 11.
- Jones ranks fourth in rushing yards for returning Big Ten running backs from last year. His 875 yards are only fewer than Northwestern's Justin Jackson 1,418, Penn State's Saquon Barkley's 1,076 and Indiana's Devine Redding's 1,012.
- Jones' 5.21 yards-per-carry average ranks third in the conference among returning running backs behind only Barkley (5.91 ypc) and Rutgers' Robert Martin (5.41 ypc).
- Jones is one of just 12 returning Power 5 running backs to rush for at least 875 yards and 10 touchdowns last season. Among that list, he is one of just three who are now sophomores.

Boilermakers lost three fumbles against Nevada.

- Purdue outgained Nevada 466-253 in total yards.
- The 466 yards marked the third straight game of at least 400 yards of total offense, the first time the Boilermakers have done so since having at least as many in the first four games of the 2007 season.
- Nevada's 253 yards were the fewest by a Purdue opponent since Eastern Kentucky had 190 on Sept. 1, 2012.
- Purdue did not punt in the game, the first time the Boilermakers have done so since Nov. 22, 2008, when Purdue beat Indiana 62-10.
- Da'Wan Hunte and Austin Larkin played in their first game of the year after missing the first two with injury. Hunte started and led the team with eight tackles, including 1.0 for loss, while Larkin had one of Purdue's five

MARKELL JONES

»MORE

- Jones was named to the Doak Walker Watch List for the nation's premier running back for achievements on the field, in the classroom and in the community.
- In Jones' 168 carries last year, just seven went for loss all 1-yard losses.
- Against Cincinnati, he had 15 carries for 47 yards, before a shoulder injury sidelined him for the rest of the game.
- Jones already has two 100-yard rushing games this season, after putting up 124 on Nevada.
- Jones is just two rushing touchdowns shy of cracking Purdue's top-20 career list.
- He needs 397 yards to jump into Purdue's top-20 career rushing yards list.

»2016 NUMBERS

- Jones led the Big Ten in week one with 145 rushing yards.
- Jones' rushing total is the fourth best for a Boilermaker in a season-opening game.
- Jones went over 1,000 career rushing yards against EKU and now has 1,191 after the Nevada game.
- Jones has 61 carries for 316 yards (5.2 avg.) and two touchdowns this season.
- Even with his injury that knocked him out of the Cincinnati game, Jones is third in the conference and 26th in the country in rushing yards per game with 105.3.
- Jones is looking to become the first Boilermaker with back-to-back 100yard rushing games since Akeem Shavers did so in the final two games of 2012.

sacks.

- Purdue trailed 14-3 before scoring the game's final 21 points. It was Purdue's largest comeback win since defeating Michigan 38-36 on Nov. 7, 2009, after it trailed 24-10 at halftime.
- Purdue gave up its first sack of the season. It was one of the last five teams in the country to not have yielded a sack.
- Turnovers again were a factor, giving up three fumbles and an interception, which led to all 14 Nevada points. In the last two games, Purdue has lost nine turnovers and has not had a takeaway, leading to 35 of 52 points allowed.
- Entering the game, Purdue had just four tackles for loss. Against Nevada, the Boilermakers had 11, including five sacks.
- After starting just 2 of 5 passing with an interception, David Blough

WHERE ARE THEY?

IN THE PRESS BOX





Ross Els Defensive Coordinator C

ON THE SIDELINES





Darrell Hazell Head Coach

Marcus Freeman Co-Defensive Coordinator



Darrell Funk Offensive Line







Randy Melvin

Defensive Line

Tim Lester Quarterbacks



Gerad Parker Wide Receivers



DeAndre Smith Running Backs

Note: Graduate Assistants JMichael Jonard, Joe Montag, Sean Robinson and Justin Sinz are in the press box.









GAME NOTES - at MARYLAND

COUNTDOWN TO KICKOFF



DeAngelo Yancey is 11 receiving yards shy of 19th on Purdue's all-time list.

David Blough is 12 completions

shy of 17th on Purdue's career



The game between Maryland and Purdue comes 10 years after the teams met for the first time in the Champs Sports Bowl.



Blough is nine passing attempts shy of cracking Purdue's all-time top-20 list.



Markell Jones ranks eighth in school history with an average of 5.20 yards per carry for his career.



Purdue's defense has allowed third-down conversions on seven of 24 attempts in second halves of games this season.



Averaging just over six catches per game (6.3), Domonique Young ranks 19th in the country and second in the Big Ten.



The Boilermakers rank fifth in the country in fewest penalty yards per game with 30.3.



3

Purdue is fourth in the country in sacks allowed per game with 0.33.

Purdue averages 494.0 yards of total offense per game, which ranks third in the Big Ten.



The Boilermakers are second in the country in third-down conversion offense, converting on 59.2 percent of occasions.



Saturday marks the first time Purdue faces Maryland in a regular-season game.



Purdue punted the ball zero times last week against Nevada, the first time for the Boilermakers since 2008 vs. Indiana.

»CAREER NUMBERS

- Ja'Whaun Bentley has 140 tackles, 13.0 for loss, three fumble recoveries and an interception in his 20-game career.
- Bentley led the team with 49 tackles, including 7.5 for loss, through the first five games last season before a seasonending injury.
- Bentley still finished seventh on the team in tackles.
- He had a career-high 14 tackles, including nine solo and a half tackle for loss, and two PBUs last year against Bowling Green.

»HEALTHY

- Bentley tore his ACL last season before Purdue's game against Minnesota. He missed the final seven games of the year.
- This year, he's back healthy and ready to anchor the middle of the defense.
- When Bentley was healthy last year, the Boilermaker defense gave up 193 rush yards and 33 points per game, including games against four bowl teams and No. 2 Michigan State.
- After his injury, the Boilermakers gave up an average of 231 rush yards and 40 points per game.

»MORE

Bentley was voted a captain by his

completed 19 of his last 25 passes for 272 yards and two touchdowns.

- J.D. Dellinger made a 36-yard field goal, the longest of his young career.
- Evan Panfil had 2.0 sacks and 4.0 tackles for loss.
- Bilal Marshall had career highs in receptions (5) and yards (82) and also scored his first career touchdown.
- Brycen Hopkins had his first career reception on Purdue's final drive, when he hauled in a 51-yard touchdown.
- Nevada entered the game averaging 208.3 rushing yards per game and Purdue held the Wolf Pack to just 68.

»ON THIS DATE: OCTOBER 1

- Record: 11-4-1
- First Game: 1903 Won at Wabash 18-0
- Last Game: 2011 Lost to Notre Dame 38-10
- Last Win: 1994 The 2-1 Boilermakers went on the road to No. 25 Illinois and came away with a 22-16 win.
- Notable: 1960 Purdue hit the road for No. 12 Notre Dame. Jack Mollenkopf's Boilermakers won 51-19 and climbed to No. 7 in the polls.
- In 1966: The Boilermakers bounced

JA'WHAUN BENTLEY

teammates for the second straight year.

- As a sophomore captain a year ago, he was the youngest-ever captain for Darrell Hazell.
- Bentley has started every game that he has been healthy for since coming to Purdue in 2014. Saturday will be his 21st start.
- Bentley averaged 9.8 tackles per game last year before his injury. That number would have ranked 17th-best in the country last season, had he played enough games for his total to qualify.
- Bentley's 9.8 tackles per game would be tied for eighth among players who returned this season, third among returning players from Power 5 Conferences and second among returning Big Ten players (Rutgers' linebacker Steve Longa averaged 10.6 tackles per game).
- Bentley opened the 2016 season with eight tackles apiece against Eastern Kentucky, which tied for the team high, and Cincinnati.
- His 8.0 tackles per game ranks eighth in the Big Ten this season.
- Bentley had his first two tackles for loss of the season against Nevada. That was the second-best on the team.

back from a loss at eventual national champion Notre Dame to beat SMU at home 35-23.

- Sophomore fullback Perry Williams set the school record with four rushing touchdowns, a mark that has been equaled seven times but topped just once.
- Williams, who scored on plunges of one, two, five and two yards, finished with 94 yards rushing.
- Bob Griese completed 10 of 16 passes for 118 yards.
- Leroy Keyes returned an interception 53 yards, while John Charles had an 84yard kickoff return.
- SMU went on to finish the season with an 8-2 record and represent the Southwest Conference in the Cotton Bowl.

»2006 CHAMPS SPORTS BOWL REWIND

- Purdue and Maryland's only meeting came at the end of the 2006 season in Orlando, Florida.
- The Terrapins jumped out to a 21-0 second-quarter lead before Curtis Painter found Greg Orton with 30 seconds left in the half for the Boilermakers' only touchdown.







GAME NOTES - at MARYLAND

JAKE REPLOGLE

»CAREER NUMBERS

- Jake Replogle has amassed 131 career tackles, 27.5 tackles for loss, 5.5 sacks, three PBUs and a blocked field goal.
- Replogle's 27.5 tackles for loss rank 19th in Purdue history.
- He is just 1.5 tackles for loss shy of 16th on the all-time Purdue list.
- He has started 27 straight games and appeared in 34 straight contests.
- Had a career-high 11 tackles against Indiana last season.

»LAST YEAR

- Replogle was fourth on the team with with 60 total tackles. That was the most by a lineman and 28 more than the next best effort by a lineman (Gelen Robinson).
- Replogle started all 12 games, something he has done two seasons in a row.
- Replogle was tied for third on the team with 2.0 sacks a year ago.
- His 14.0 tackles for loss were five more than anyone else on the team registered in 2015.
- His 1.2 tackles for loss per game was among the best for defensive linemen in the country.

»ACCOLADES

• Replogle is a two-time Academic All-

- Painter finished the game with 264 yards passing, giving him a Big Tenrecord 3,985 for the season.
- Maryland went on to win 24-7.

»CONNECTING THE SCHOOLS

- Purdue director of sports performance Duane Carlisle was a track athlete at the University of Maryland in the late 1980s. An accomplished triple jumper, Carlisle still owns the No. 2 mark in Maryland school history in the indoor and outdoor event.
- Purdue junior middle linebacker Ja'Whaun Bentley is from Bethesda, Maryland, and attended DeMatha Catholic with six Terrapins. Freshmen wide receivers D.J. Turner and Tino Ellis, freshman running back Lorenzo Harrison III, junior wide receiver Chris Jones, freshman defensive lineman Seun Oluwatimi and freshman offensive lineman Terrance Davis all also were at DeMatha.
- Maryland freshman quarterback Max Bortenschlager attended Cathedral High School in Indianapolis with four Boilermakers. Sophomore punter Joe Schopper, senior linebacker Evan Pulliam, redshirt freshman safety

Big Ten selection. • This season, he was named to three watch lists: The Bednarik, Lombardi

and Outland. • Replogle was voted a captain by his teammates Aug. 19.

»MORE

- Replogle anchors a defensive line that returns three of the four starters from last year (also DE Evan Panfil and RE Gelen Robinson).
- The defensive line boasts 56 career starts led by Replogle's 27.
- Replogle's year-by-year stats have seen consistent improvement from 1.9 tackles per game as a freshman to 3.3 per game as a sophomore (+1.4) and 5.0 as a junior (+1.7) in 2015. This year, he has 6.0 tackles per game.
- Replogle's brothers, Tyler, Mike and Adam, all played football at Indiana.
- Replogle's biggest game statistically last year was at No. 6 lowa when he came up with five tackles, 3.0 for loss, 2.0 sacks and blocked a kick.
- Replogle is Purdue's first on the Lombardi Watch List since Kawann Short, now of the Carolina Panthers.
- Replogle was third on the team with eight tackles in the opener and hurried the pass that Gelen Robinson intercepted for a touchdown.

Ronnie Hill and redshirt freshman wide receiver Malcolm Dotson all attended Cathedral.

- Purdue redshirt freshman safety David Rose is from Temple Hills, Maryland, and attended Potomac High School with Maryland redshirt freshman defensive lineman Keiron Howard.
- Purdue brothers Wes (junior safety) and Wyatt (redshirt freshman defensive end) Cook are from Westminster, Maryland, and attended McDonogh School with five Terrapins. Maryland junior defensive back Josh Woods, freshman kicker Mike Shinsky, redshirt freshman offensive lineman Ellis McKennie, sophomore wide receiver Michael Cornwell and senior defensive lineman Roman Braglio all also attended McDonogh.
- Purdue freshman Sam Loebig is from Bethesda, Maryland, and attended Bethesa-Chevy Chase High School.
- Maryland running back Trey Edmunds transferred to Maryland in the spring from Virginia Tech. Last year against Purdue, he had nine carries for 72 vards.
- Purdue senior wide receiver Cameron Posey and Maryland redshirt freshman punter Nicholas Rubinowicz both

PURDUE PRONUNCIATIONS

AL	.PHABETICAL	
11	David Blough	like Plough
	Tim Cason	
15	Andy Chelf	CH-elf
	Will Colmery	
	J.D. Dellinger	
36	Danny Ezechukwu	EASY-chew-COO
14	Tim Faison	FAY-sin
20	Benaiah Franklin	ben-EYE-uh
25	Tario Fuller	tar-EO
8	Kamal Hardy	KUH-mall
2	Da'Wan Hunte	Hunt
50	Keiwan Jones	KEE-wan
8	Markell Jones	mar-KELL

2	Da'Wan Hunte	Hunt
50	Keiwan Jones	KEE-wan
8	Markell Jones	mar-KELL
21	Anthony Mahoungou	ma-HOON-goo
27	Navon Mosley	NAY-von
74	Martesse Patterson	mar-TEESE
54	Jake Replogle	rah-PLO-gull
13	Gelen Robinson	G-lynn
50	Bearooz Yacoobi BEAR-ro	ooz yah-coo-BEE

NUMERICAL

2	Da'Wan Hunte	Hunt
8		KUH-mall
8		mar-KELL
11	David Blough	like Plough
13	Gelen Robinson	G-lvnn
14	Tim Faison	FAY-sin
15	Andy Chelf	CH-elf
20	Benaiah Franklin	ben-EYE-uh
21	Anthony Mahoungou	ma-HOON-goo
		KAY-sin
25	Tario Fuller	tar-EO
		NAY-von
36	Danny Ezechukwu	EASY-chew-COO
50	Keiwan Jones	KEE-wan
50	Bearooz Yacoobi	. BEAR-rooz yah-coo-BEE
54	Jake Replogle	rah-PLO-gull
74	Martesse Patterson	mar-TEESE
85	J.D. Dellinger	DELL-in-JURR
90	Will Colmery	COL-mary

WHERE THEY'RE FROM

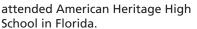
The 109 Purdue Players

Indiana	27
Florida	15
Ohio	9
Texas	
	-
California	
Georgia	
Illinois	7
Maryland	5
Michigan	
Arizona	
Louisiana	
North Carolina	
Tennessee	
Arkansas	1
France	1
Kentucky	1
Minnesota	
Missouri	
New Mexico	
Oklahoma	
Pennsylvania	
South Dakota	1
Virginia	1

Total: 22 states, 1 foreign country







• Maryland offensive line coach Dave Borbely is from Hammond, Indiana. He and Purdue defensive backs coach Taver Johnson were on the same staff together at Notre Dame in 1999. Johnson was a graduate assistant that year.

»CHASING MILESTONES

• **DeAngelo Yancey** has 1,619 career receiving yards and moved into Purdue's top 20 after his 78-yard receiving performance against Nevada.

»Purdue Career Receiving Yards	
15. Chris Daniels (1996-99)	<u>1,845</u>
16. Rodney Carter (1982-85)	1,814
17. Isaac Jones (1995-98)	1,763
18. Keith Smith (2006-10)	1,709
19. Randall Lane (1998-99)	1,630
20. DeAngelo Yancey (2013-pres.)	1,619
21. Antavian Edison (2009-12)	<u>1,567</u>

• Yancey is tied for 16th in Purdue history with 12 touchdown catches.

•	
»Purdue Career Touchdown Rece	otions
11. Steve Bryant (1980-81)	15
Chris Daniels (1996-99)	15
Tim Stratton (1998-01)	15
14. Bart Burrell (1977-80)	14
15. Greg Orton (2005-08)	13
16. Ashley Bell (1969-71)	12
Steve Griffin (1982-85)	12
Isaac Jones (1995-98)	12
Randall Lane (1998-99)	12
DeAngelo Yancey (2013-pres.)	12
21. Cliff Benson (1980-83)	11
Gary Bush (2010-13)	11

- Markell Jones is two rushing touchdowns shy of Purdue's career top 20 list. He has 12.
- Jones qualified for Purdue's yards per carry list after going over 200 career carries against Cincinnati.
- He has 229 carries for 1,191 yards, an average of 5.20 yards per carry, which is eighth in school history.
- David Blough has 247 career completions, which ranks 18th in program history. That chart is on page 3.
- Blough is nine passing attempts shy of Purdue's top 20 career list. He has 423.
- Blough has a .584 career completion percentage, which ranks ninth in school history.
- Blough needs four touchdown passes to crack Purdue's top 20. He has 15.
- Jake Replogle cracked Purdue's career top 20 list for tackles for loss against Nevada.

»Purdue Career Tackles for Loss	
15. Brandon Villarreal (2002-05)	35.0
16. Marcus Jackson (1976-79)	29.0
17. Kevin Holley (1983-86)	28.0
Chike Okeafor (1994-98)	28.0
19. Jake Replogle (2013-pres.)	27.5
20. Brad Hornor (1982-85)	27.0
Frank Kmet (1988-91)	27.0

»RETURNING STARTERS APLENTY

• Purdue returns nine starters on offense, nine on defense and two on special teams. Here are their career starts.

»Offense

»Defense

Jake Replogle, Sr., DT 27 starts
Ja'Whaun Bentley, Jr., LB 20 starts
Danny Ezechukwu, Jr., LB 20 starts
Leroy Clark, Sr., S 18 starts
Evan Panfil, Sr., DE 16 starts
Jimmy Herman, Sr., LB 15 starts
Gelen Robinson, Jr., RE 10 starts
Andy James Garcia, Sr., LB 9 starts
Robert Gregory, Sr., S 9 starts

»Special Teams

Ben Makowski, So., LS	15 starts
Joe Schopper, So., P	14 starts

»CAPTAINS

- Darrell Hazell announced team captains at the team's annual kickoff luncheon Aug. 19.
- Hazell named seniors Jake Replogle, Jordan Roos and DeAngelo Yancey captains, as well as junior Ja'Whaun Bentley.
- Bentley is a captain for the second year in a row.
- Captains were voted on by the team. The vote was for upperclassmen, though one slot was opened for a possible write-in.

»INSTANT IMPACT

- Purdue has played 19 freshmen, including eight true freshmen, and four first-year junior college transfers this season.
- Freshmen have accounted for 35 points, 129 rushing yards, six passing yards, 130 receiving yards, an interception, 39 tackles and a PBU this season.

GAME NOTES - at MARYLAND

• Freshman kicker J.D. Dellinger is 11for-11 on his extra points and 2-for-4 on field goals.

»WELCOME MIKE BOBINSKI

- Mike Bobinski was announced as Purdue University's new athletics director Aug. 9, 2016.
- Bobinski's first official day as the athletics director was Sept. 1.
- Bobinski is the ninth full-time athletics director in Purdue history.
- He comes to Purdue from Georgia Tech, where he had been since 2013. He had previous served as AD at Xavier (1998-2004, 2006-2013) and Akron (1994-1998).
- Bobinski is just the fourth full-time athletics director at Purdue in the last 74 years.
- Morgan J. Burke steps aside after serving as Purdue's athletics director since 1993. He will officially retire June 30, 2017, after serving a transitional role.
- Darrell Hazell gave Bobinski the game ball after the Boilermakers defeated Eastern Kentucky on Sept. 3.

»MALONE IN THE COMMUNITY

- Offensive coordinator Terry Malone, in his second year at Purdue and first calling plays, never shies away from extending a helping hand.
- On Aug. 24, nine tornadoes touched down across Indiana, the worst an EF-3 with a peak wind at 152 miles per hour in Kokomo, located about 45 miles east of West Lafayette.
- While fortunately no lives were lost, more than 1,000 structures were damaged, including 200 deemed a total loss. More than 15,000 people were without power and more than 200 needed at least temporary shelter.
- Though just one week before the season-opener, Malone and his wife, Ann, cleared their Saturday, Aug. 27 schedule and drove over to help clean up.
- Malone said afterwards, "It was very satisfying. I'm not sure how much we did to help, because there's so much work to be done, but we cleared three or four yards of debris and cut a couple trees down. But we had a really good day."
- That was not the first time the Malones have stepped in after a disaster.
- Malone, who came to Purdue from the New Orleans Saints, opened his speech at the Purdue Football Preseason Banquet on Aug. 19, expected to be a quick overview of the offense, by asking the Boilermaker community for







any help for his friends and neighbors back in Louisiana who are dealing with the tragic flooding.

- Malone was also helping in New Orleans after Hurricane Katrina, as he took the job in February 2006.
- Malone said Tuesday, "There was never a year in New Orleans without having something. So, it becomes a part of the way you think. The fact is that you really don't need to do a whole lot to help people who are in need. They really appreciate it and you get a lot more satisfaction of doing it than they probably do out of you helping them."

»BOILERMAKERS IN THE COMMUNITY

- The Purdue football program is incredibly involved with community service initiatives, as players and coaches regularly volunteer their time.
- The Boilermakers amassed more than 500 hours of community service from January to August of 2016 and have made more than 500 appearances at events and outings over the past five years.
- They have been involved with mission trips to Haiti and South Africa, pioneered community projects like Dream Season and IMPACT, and are regular visitors to local elementary schools.
- In addition to campus programs like the Purdue Dance Marathon for Riley Children's Hospital and the Purdue University Center for Cancer Research 5K run/walk, the football program has participated in the Indiana Blood Center blood drive each of the last 18 years.

»THE LINEBACKERS

- Purdue returns four linebackers who have each started at least nine games in their careers prior to this season.
- Those four linebackers, Danny Ezechukwu, Andy James Garcia, Ja'Whaun Bentley and Jimmy Herman, came up with a combined 232 tackles, 19.5 for loss, 2.5 sacks, two forced fumbles, two fumble recoveries, an interception and a touchdown last year.

»Ja'Whaun Bentley (Jr.)

- Bentley was voted a team captain Aug. 19.
- The rest of his accolades are on page 5.

»Danny Ezechukwu (Jr.)

- Ezechukwu started all 12 games last year.
- The Academic All-Big Ten selection finished second on the team with 79 total tackles, 40 solo, with two tackles

for loss, a sack, an interception, a fumble forced, a fumble recovered for a touchdown and two PBUs.

- Ezechukwu scooped a fumble against Virginia Tech at Purdue's 10-yard line and raced 90 yards down the left sideline for a score.
- Ezechukwu has 20 career starts.
- In the opener, Ezechukwu tied for the team lead with eight tackles.

»Jimmy Herman (Sr.)

- Herman appeared in eight games last year, including seven starts, while battling injury.
- He finished the season with 41 tackles, 6.0 for loss, half a sack and a forced fumble.
- Herman is a three-time Academic All-Big Ten selection.
- Herman has 15 starts in his career.
- He had three tackles against EKU and missed the Cincinnati game with an injury.

»Andy James Garcia (Sr.)

- Garcia appeared in all 12 games last year, including nine starts.
- He finished the year third on the team with 63 tackles, four for loss, a sack, a fumble recovered and three PBUs.
- Garcia has nine career starts.

»Garrett Hudson (Jr.)

- Hudson was another player who started among the linebackers.
- He appeared in nine games last season, including three starts.
- Hudson finished the year with 32 tackles, three for loss, half a sack and a fumble recovery.
- Hudson's fumble recovery came against Nebraska when he returned it 27 yards inside the Nebraska 20-yard line.

»Markus Bailey (R-Fr.)

- Bailey is one of a few redshirt freshmen with game experience.
- Bailey, who looks to play a significant role in this year's defense, appeared in the first three games last season before a knee injury sidelined him for the season.
- Bailey totaled 12 tackles, including nine solo, before the injury.
- He made his first career start vs. EKU and finished with four tackles.
- Bailey started against Cincinnati and led the team with nine tackles, including a career-high seven solo stops.
- He has 16 tackles this season.

. _____

GAME NOTES - at MARYLAND

- **»THE TRAIN IS COMING HERE**
- Head coach Darrell Hazell saw a billboard on north I-65 towards campus that read, "The Train Is Coming."
- "The first year I saw it I said, 'It's OK.' The second and third year I said, 'You know what, it's starting to bother me a little bit.' In the back of my mind, I thought: 'At some point in time the train has to get here. It has to arrive.' "That sign is no longer there."-Hazell
- What is Hazell referring to? It's time to finish every game.
- The Boilermakers are a lot closer than it may seem, evident by the program's 1-7 record in one-possession games in the last three years, including 0-3 last year.
- Purdue was within a possession in the final quarter in five games last season:

»at Marshall - led with three minutes to go.

»**vs. Bowling Green** - had the ball at BG15 in tie game with three minutes to go.

»at Michigan State - had the ball across midfield down three with 1:30 to go.

»at Northwestern - game was tied
with five minutes remaining.
»vs. Indiana - Purdue was within eight
with 11 minutes left in the game.

- Those games didn't go Purdue's way, but now, with so much experience returning on both sides of the ball, "the train has to get here. It has to arrive."
- Purdue may have shown a glimpse of that against Nevada, coming back from a 14-3 deficit to win, including pitching a shutout in the second half.

»Breaking Down The Production

»This Season's Scoring By Class

Freshmen	35
Sophomores	24
Juniors	6
Seniors	24

»BURGESS' BASEBALL BACKGROUND

- Purdue sophomore receiver Jarrett
- Burgess turned 26 on Aug. 25.
- Burgess played five seasons of minor league baseball after being selected in the sixth round of the 2008 Major





GAME NOTES - at MARYLAND

League Baseball draft by the Seattle Mariners.

- Burgess played outfield and pitched, throwing 97 miles per hour off the mound, during his career in rookie and Class A ball.
- Burgess came to Purdue last summer after not playing organized football for more than 10 years, as he did not play in high school.
- Burgess comes from a football-heavy family, as his dad, Fernanza, was a wide receiver for the New York Jets and Miami Dolphins, and his uncle James Burgess, played two seasons as a linebacker for the San Diego Chargers. Jarrett's cousin, James Jr., wrapped up his senior season as a linebacker at Louisville last fall.
- Last season, Burgess had 60 rushing yards and a touchdown on three carries, as well as 20 receiving yards.
- He made his first career catch against Eastern Kentucky in this year's opener.
- Burgess suffered a hand injury in practice before the Nevada game and will miss a couple weeks.

»CURIOUS CASE OF THIRD DOWNS

- Third-down success on offense and defense can often predict the outcomes of games.
- Purdue's offense ranks second in the country in third-down conversions with a success rate of 59.2 percent.
- The defense, however, is on the other end of the spectrum, yielding first downs on 57.1 percent of occasions. That ranks 128th.
- Purdue has seen much better defensive third-down success in second halves this season, limiting Eastern Kentucky to 0 for 7 in the final 30 minutes. Cincinnati was just 4 for 10 on third down in the second half against Purdue and Nevada picked up 3 of 7 in the second half.
- Purdue's defense has given up first downs on 25 of 32 occasions in first halves this season (.781), while allowing just 7 of 24 in the second halves (.292).

»WATCH LISTS

• Purdue has two players on a total of four watch lists to start the season.

»Markell Jones

- Jones was named to the Doak Walked Award watch list.
- The award goes to the nation's premier running back for his accomplishments on the field, achievement in the classroom and citizenship in the community.

»Jake Replogle

- Replogle has racked up the watch lists, as the senior defensive tackle is on three.
- Replogle most recently was named to the Rotary Lombardi Award watch list.
- That award goes recognizes the most outstanding college football lineman.
- Replogle is also on the Outland Trophy watch list.
- The Outland Trophy is presented to the nation's top interior offensive or defensive lineman.
- Replogle is also on the Chuck Bednarik Award watch list.
- The award goes to the nation's defensive player of the year.

»50-YEAR SALUTE

- The Boilermakers remember the 1966 season's Rose Bowl champions 50 years later.
- This season's game dates line up with those of the 1966 season.
- This week 50 years ago, the Boilermakers were coming off a 26-14 loss at eventual national champion Notre Dame.
- The Boilermakers bounced back with a 35-23 home win over SMU to improve to 2-1 on the season.

»BOILER BRIDGE WALK

- The popular Boiler Bridge Walk takes place every Friday before a home game.
- Join the Boilermakers as they cross the John T. Myers Pedestrian Bridge connecting West Lafayette and Lafayette.
- The free event also features live music, giveaways and appearances by the cheerleaders and Purdue Pete beginning at 5:45 p.m.
- The team arrives at approximately 6 o'clock near the Sonya L. Margerum Fountain on the West Lafayette side of the bridge and walks to Riehle Plaza, interacting with fans along the way.

»FOOTBALL PERFORMANCE COMPLEX

- The Boilermakers are building a new football performance complex, a \$65 million project, on the north end of the Mollenkopf Athletic Center.
- The complex is part of the Football Master Plan, which consists of six points: coaching and support staff, player development, academic support, recruiting, fan engagement, and contemporary facilities.
- The project is expected to be completed in August 2017.
- The three-level structure totaling 110,000 square feet – will include a locker room, team meeting room,

position group meeting rooms, player development room, sports performance training area (weight room), sports medicine facility, nutrition station and coaches' offices, as well as a grand entrance lobby, which will highlight the Boilermakers' history and tradition.

»The Latest

- The foundation has been laid at the Football Performance Complex from the northwest to the east and south.
- Specifically, some 4,240 cubic yards of cast-in-place concrete were poured for the 110,000-square foot facility.
- Since work began, 23,375 cubic yards of mass excavation has occurred, and 401 aggregate piers and 92 augercast piles have been installed to support the foundation.
- All underground piping has been laid, including 2,697 feet of storm piping and 1,569 feet of water lines.
- Visibly, the building's two elevator shafts are in place, as are the hydrotherapy pool pits.
- Steel assembly is underway. When all is said and done, some 881 tons of structural steel and fabrication will be in place.

»NEW ASSISTANT COACHES

• The Boilermakers have five new assistant coaches, which is tied for the fifth-most of any team with the same head coach in FBS this year.

»Ross Els - Defensive Coordinator/Safeties

- Els was hired Jan. 1, 2016.
- Els returned to collegiate coaching after spending the 2015 season as an assistant coach at Lincoln Southwest, his son's high school in Lincoln, Nebraska.
- A veteran of 26 seasons of coaching on the collegiate level, Els most recently spent four seasons (2011-14) as linebackers coach and recruiting coordinator at Nebraska.
- Els has given the defense a spark, noticeably in second-half adjustments.
- After giving up nearly 300 yards of offense to Eastern Kentucky in the first half, Purdue limited the Colonels to just over 100 in the second half.
- Against Nevada, the Boilermakers shut out the Wolf Pack in the second half, something that hadn't been done by a Purdue team since 2012.

»Darrell Funk - Offensive Line

- Funk was hired Feb. 4, 2016.
- Funk, who boasts 29 years of collegiate coaching experience, came to the Boilermakers from Akron, where he







- Prior to Akron, Funk spent four seasons as the offensive line coach at Michigan (2011-14).
- Funk's offensive line has yielded just one sack this season, while helping the rushing game average 4.9 yards per carry.

»Tim Lester - Quarterbacks

- Lester was hired Dec. 28, 2015.
- Lester came to the Boilermakers from Syracuse, where he served as quarterbacks coach from 2013 to 2015 and as offensive coordinator the last two seasons, as well.
- Lester's work with David Blough has produced multiple 300-yard passing games already this season and an air attack that ranks 21st in the country.

»Randy Melvin - Defensive Line

- Melvin was hired Dec. 31, 2015.
- Melvin returned to the Boilermakers from Miami (Fla.).
- He previously coached at Purdue as defensive ends coach from 1997 to 1999 and worked as an assistant with Purdue head coach Darrell Hazell at Eastern Illinois in 1988 under head coach Bob Spoo and again at Rutgers in 2002 under head coach Greg Schiano.
- He was at Miami for one year.
- Prior to Miami, he was at Florida International for a year.
- He was the defensive line coach with the Tampa Bay Buccaneers in 2012 and 2013.
- In 2001, he was the defensive line coach with the New England Patriots when they won Super Bowl XXXVI.
- Melvin's defensive line had a big day against Nevada, stifling its potent rushing attack to just 68 yards on the ground. His group had 5.0 sacks in the game and 7.5 tackles for loss.

»DeAndre Smith - Running Backs

- Smith was hired Jan. 26, 2016.
- Smith came to the Boilermakers from Syracuse, where he spent the previous three seasons in a similar role.
- Smith previously coached running backs at New Mexico (2012, 2008), Illinois (2010-11), UNLV (2009), Miami (Ohio) (2005-07) and Northern Illinois (2001-04).
- Smith has helped Purdue's rushing attack return to form, averaging 176.7 yards and two touchdowns on the ground per game.

»Terry Malone

• Malone is a second-year coach, but enters his first season as the team's

- offensive coordinator.
- He was promoted Dec. 22, 2015.
- In his first game as offensive coordinator, the Boilermakers scored touchdowns on their first two drives. It was the first time since 2009 that Purdue scored on its opening drive of the season.
- Malone has rejuvenated the Purdue offense and already has a pair of 500-yard outings, as well as at least 450-yards in all three games.
- Malone's offense ranks 26th in the country, and he has helped Purdue convert 59.2 percent of third downs, which is second-best in the nation.

»MEDIA CENTER

- Access the 2016 Purdue Football Media Center online at purduesports.com/ sports/m-footbl/pur-2016mediacenter. html
- The page, which is updated throughout each game week, includes game notes, Darrell Hazell's Tuesday press conference, stats from each game, SoundCloud audio highlights, video highlights and photos.
- The page also can be accessed through PurdueSports.com on the football page, by clicking "More Links" in the top right then "2016 Media Center."

»'A' PLAYERS MUST GET A'S

- Darrell Hazell has a simple philosophy when it comes to success: "No one underachieves," he says. "Everyone will accomplish this through tireless work, an intellectual approach, extraordinary execution and the relentless pursuit of excellence. It is our obligation to the organization that we reach the level we are capable."
- Players with a cumulative grade-point average of 3.0 or better get their pictures on the "A Players Wall," located in the football office complex in the Mollenkopf Athletic Center.
- Currently, 46 players are featured on the wall.
- Through the spring 2016 semester, the Boilermakers achieved a composite GPA of 2.89, the highest mark on record (since 2001), and the team received the athletics department Provost Award for having the most improved GPA from the fall to spring semester.
- Furthermore, Hazell issues each of his players, coaches and support staff members an "A Player's Manual."
- This year's binder is filled with 760 pages of information and tactics on how to become a better player, student and person.

10



GAME NOTES - at MARYLAND



GAME NOTES - at MARYLAND

2016 Depth Chart Defense

Offense

- WR 7 DeAngelo Yancey, Sr., 6-2, 205, Atlanta, Ga.21 Anthony Mahoungou, Jr., 6-3, 210, Paris, France
- WR 18 Cameron Posey, 5th, 6-1, 192, Boca Raton, Fla.10 Gregory Phillips, Jr., 6-0, 201, Lithonia, Ga.
- LT 75 Jalen Neal, Jr., 6-8, 315, Tempe, Ariz. 70 Jordan Roos, 5th, 6-4, 301, Celina, Texas
- LG 72 Jason King, 5th, 6-4, 310, Little Rock, Ark. 55 Michael Mendez, R-Fr., 6-4, 305, Los Fresnos, Texas
- C 53 Kirk Barron, So., 6-2, 300, Mishawaka, Ind.
 55 Michael Mendez, R-Fr., 6-4, 305, Los Fresnos, Texas
- RG 70 Jordan Roos, 5th, 6-4, 301, Celina, Texas 55 Michael Mendez, R-Fr., 6-4, 305, Los Fresnos, Texas
- RT 66 Cameron Cermin, 5th, 6-5, 323, College Station, Texas 70 Jordan Roos, 5th, 6-4, 301, Celina, Texas
- TE88Cole Herdman, So., 6-4, 251, Leesburg, Va.89Brycen Hopkins, R-Fr., 6-5, 239, Nashville, Tenn.
- WR 5 Domonique Young, Sr., 6-3, 215, Los Angeles, Calif.3 Bilal Marshall, 5th, 6-2, 201, Miami, Fla.
- QB 11 David Blough, So., 6-1, 200, Carrollton, Texas2 Elijah Sindelar, R-Fr., 6-4, 236, Princeton, Ky.
- RB 8 Markell Jones, So., 5-11, 210, Columbus, Ind. 25 Tario Fuller, R-Fr., 6-0, 192, Sugar Hill, Ga.
- or 37 Brian Lankford-Johnson, Fr., 6-0, 195, St. Paul, Minn.

Specialists

Punter 31 Joe Schopper, So., 6-0, 196, Indianapolis, Ind. 96 Jake Herr, R-Fr., 6-5, 220, Carmel, Ind. Placekicker 85 J.D. Dellinger, Fr., 6-2, 190, Charlotte, N.C. 43 Myles Homan, R-Fr., 6-1, 220, Cincinnati, Ohio Kickoffs 85 J.D. Dellinger, Fr., 6-2, 190, Charlotte, N.C. 43 Myles Homan, R-Fr., 6-1, 220, Cincinnati, Ohio Long Snapper 65 Ben Makowski, So., 6-2, 252, Osceola, Ind. 48 Ryan Sadkowski, So., 5-11, 260, Glen Ellyn, Ill. Holder 31 Joe Schopper, So., 6-0, 196, Indianapolis, Ind. 11 David Blough, So., 6-1, 200, Carrollton, Texas **Kickoff Returns** 9 Malik Kimbrough, Jr., 6-0, 172, San Jacinto, Calif. 37 Brian Lankford-Johnson, Fr., 6-0, 195, St. Paul, Minn. and 9 Malik Kimbrough, Jr., 6-0, 172, San Jacinto, Calif. Punt Returns 18 Cameron Posey, 5th, 6-1, 192, Boca Raton, Fla.

- DT 54 Jake Replogle, Jr., 6-5, 275, Centerbille, Ohio 59 Langston Newton, 5th, 6-3, 278, Indianapolis, Ind.
- NG 18 Eddy Wilson, So., 6-4, 300, Pontiac, Mich.66 Alex Criddle, Fr., 6-4, 309, Broken Arrow, Okla.
- DE 95 Evan Panfil, Sr., 6-5, 270, New Lenox, Ill. 56 Wyatt Cook, R-Fr., 6-2, 240, Westminster, Md.
- DE 45 Austin Larkin, Jr., 6-3, 259, University City, Mo.
- or 13 Gelen Robinson, Jr., 6-1, 275, Schererville, Ind.
- Will 21 Markus Bailey, R-Fr., 6-1, 235, Columbus, Ohio42 Andy James Garcia, 5th, 6-0, 223, Miami, Fla.
- Mike 4 Ja'Whaun Bentley, Jr., 6-2, 250, Glenarden, Md. 16 Garrett Hudson, Jr., 6-2, 245, Tallahassee, Fla.
- Buck 36 Danny Ezechukwu, Jr., 6-2, 240, Lithonia, Ga. 29 Jimmy Herman, 5th, 6-4, 240, Carmel, Ind.
- LCB 2 Da'Wan Hunte, Jr., 5-9, 188, Miami, Fla. 24 Tim Cason, So., 5-11, 195, Clarkston, Mich.
- SS 3 Leroy Clark, Sr., 5-10, 197, Miami, Fla.
 7 Robert Gregory, 5th, 6-1, 225, Chicago, Ill.
- FS 27 Navon Mosley, Fr., 6-0, 181, Bloomfield, Mich. 26 C.J. Parker, Jr., 6-2, 205, Menifee, Calif.
- RCB 6 Myles Norwood, Jr., 6-0, 174, Arlington, Texas23 Josh Hayes, Fr., 6-0, 181, Indianapolis, Ind.





GAME NOTES - at MARYLAND

Schedule/Game Results

Date	Opponent	Score	Overall	Conference	Time	Attend
Sept. 3	Eastern Kentucky	45-24	1-0	0-0	3:39	32,074
Sept. 10	Cincinnati	20-38	1-1	0.0	3:25	33,068
Sept. 24	Nevada	24-14	2-1	0-0	3:04	41,607
Oct. 1	at Maryland*					
Oct. 8	at Illinois*					
Oct. 15	lowa*					
Oct. 22	at Nebraska*					
Oct. 29	Penn State*					
Nov. 5	at Minnesota*					
Nov. 12	Northwestern*					
Nov. 19	Wisconson*					
Nov. 26	at Indiana*					

* indicates conference game.

* ind	icates confei	rence game.			
		Tean	າ Stati	stics	
TEAM STATISTICS	5		PUR		OPP
SCORING			89		76
Points Per Game			29.7		25.3
Points Off Turnove	rs		21		42
FIRST DOWNS			79		62
Rushing			27		24
Passing			49		36
Penalty	_		3		2
RUSHING YARDAGI			530		506
Yards gained rushi	ing		560		570
Yards lost rushing			30		64
Rushing Attempts Average Per Rush			108 4.9		126 4.0
Average Per Game			4.9		168.7
TDs Rushing			6		3
PASSING YARDAGE			952		657
Comp-Att-Int			79-132-	7	62-102-3
Average Per Pass			7.2		6.4
Average Per Catch			12.1		10.6
Average Per Game	2		317.3		219.0
TDs Passing			5		7
TOTAL OFFENSE			1482		1163
Total Plays			240		228
Average Per Play			6.2		5.1
Average Per Game			494.0		387.7
KICK RETURNS: #-1			8-180		13-237
PUNT RETURNS: #-			6-50		3-18
INT RETURNS: #-Ya			3-95 22.5		7-88 18.2
KICK RETURN AVEF			22.5 8.3		6.0
INT RETURN AVERA			31.7		12.6
FUMBLES-LOST	NUL		6-3		2-1
PENALTIES-Yards			8-91		10-94
Average Per Game	<u>,</u>		30.3		31.3
PUNTS-Yards			8-308		17-737
Average Per Punt			38.5		43.4
Net punt average			33.8		39.2
KICKOFFS-Yards			17-1045	5	14-826
Average Per Kick			61.5		59.0
Net kick average			41.6		39.0
TIME OF POSSESSIO			31:16		28:44
3RD-DOWN Conve	rsions		29/49		32/56
3rd-Down Pct			59%		57%
4TH-DOWN Conver	sions		4/6		3/3
4th-Down Pct			67%		100%
SACKS BY-Yards MISC YARDS			6-42 0		1-4 0
TOUCHDOWNS SC	JRED		12		10
FIELD GOALS-ATTE			2-4		2-3
ON-SIDE KICKS	IVII 15		0-0		0-1
RED-ZONE SCORES			(8-13) 6	2%	(10-13) 77%
RED-ZONE TOUCHE			(6-13) 4		(8-13) 62%
PAT-ATTEMPTS			(11-11)		(8-8) 100%
ATTENDANCE			106749		0
Games/Avg Per Ga	ame		3/35583		0/0
Neutral Site Game	2S	_			0/0
		Score	by Qu	arters	
	1st	2nd	3rd	4th	Total
Purdue	21	24	7	37	89
Opponents	22	31	3	20	76

		Indi	vidua	al Sta	atistio	S			
RUSHING	GP	Att	Gain	Loss	Net	Avg	TD	Lng	Avg/G
Jones, Markell	3	61	325	9	316	5.2	2	23	105.3
Lankford-Johnson	3	9	76	13	63	7.0	1	48	21.0
Blough, David	3	14	63	6	57	4.1	2	20	19.0
Worship, Richie	3	9	34	0	34	3.8	1	9	11.3
Fuller, Tario	3	9	34	2	32	3.6	0	9	10.7
Yancey, David	3	3	18	0	18	6.0	0	9	6.0
Posey, Cameron	3	3	10	0	10	3.3	0	5	3.3
Total	3	108	560	30	530	4.9	6	48	176.7
Opponents	3	126	570	64	506	4.0	3	79	168.7
PASSING	G	Effic		Att-Int	Pct	Yds	TD		Avg/G
Blough, David	3	123.05	78-130)-/	60.0	946	5	51	315.3
Marshall, Bilal	3	0.00	0-1-0		0.0	0	0	0	0.0
Sindelar, Elijah	1 3	150.40	1-1-0		100.0	6	0 5	6	6.0
Total	3	122.32	79-132		59.8	952	5 7	51	317.3
Opponents	3	131.65	62-102	2-3	60.8	657	/	29	219.0
RECEIVING	G	No.	Yds	Avg	TD	Long	Avg/G		
Young, Domonique	3	19	232	<u>Avg</u> 12.2	1	36	77.3		
Yancey, DeAngelo	3	19	232	15.1	2	36	75.3		
Marshall, Bilal	3	9	115	12.8	1	48	38.3		
Posey, Cameron	3	8	66	8.2	0	14	22.0		
Jones, Markell	3	8	41	5.1	0	15	13.7		
Herdman, Cole	3	5	78	15.6	0	26	26.0		
Fuller, Tario	3	5	51	10.2	0	27	17.0		
Phillips, Gregory	3	3	37	12.3	0	15	12.3		
Burgess, Jarrett	2	2	7	3.5	0	4	3.5		
Hopkins, Brycen	3	1	51	51.0	1	51	17.0		
Yancey, David	3	1	20	20.0	0	20	6.7		
Lankford-Johnson	3	1	16	16.0	0	16	5.3		
Landers, Terrance	2	1	9	9.0	0	9	4.5		
Worship, Richie	3	1	3	3.0	0	3	1.0		
Total	3	79	952	12.1	5	51	317.3		
Opponents	3	62	657	10.6	7	29	219.0		
PUNT RETURNS	No.	Yds	Avg	TD	Long				
Kimbrough, Malik	6	50	8.3	0	42				
Total	6	50	8.3	0	42				
Opponents	3	18	6.0	0	8				
KICK RETURNS	No.	Yds	Avg	TD	Long				
Kimbrough, Malik	6	122	20.3	0	36				
Hudson, Garrett	1	13	13.0	0	13				
Lankford-Johnson	1	45	45.0	0	45				
Total	8	180	22.5	0	45				
Opponents	13	237	18.2	0	29				
INTERCENTIONS		Na	V.I-	A	TD	1			
INTERCEPTIONS Hayes, Josh		<u>No.</u> 1	<u>Yds</u> 0	Avg 0.0	<u>TD</u> 0	Long 0			
		1							
Clark, Leroy Robinson, Gelen		1	17 78	17.0 78.0	0 1	17 78			
Total		3	78 95	78.0 31.7	1	78 78			
Opponents		3 7	95 88	12.6	0	78 35			
орронениз		1	00	12.0	U	J			
FUMBLE RETURNS		No.	Yds	Avq	TD	Long			
Total		0	0	0.0	0	0			
Opponents		1	19	19.0	0	19			
opponents				10.0	0	1.5			





GAME NOTES - at MARYLAND

Individual Statistics

TD								
	FGs	Kick	Rush			DXP	Saf	Points
0	2-4	11-11	1 0-0	0	0-0	0	0	17
2	0-0	0-0	0-0	0	0-0	0	0	12
2	0-0	0-0	0-0	0	0-0	0	0	12
2	0-0	0-0	0-0	0	0-1	0	0	12
1	0-0	0-0	0-0	0	0-0	0	0	6
1	0-0	0-0	0-0	0	0-0	0	0	6
1	0-0	0-0	0-0	0	0-0	0	0	6
1	0-0	0-0	0-0	0	0-0	0	0	6
1	0-0	0-0	0-0	0	0-0	0	0	6
1	0-0	0-0	0-0	0	0-0	0	0	6
12	2-4	11-11	1 0-0	0	0-1	0	0	89
10	2-3	8-8	1-1	0	0-1	0	0	76
G	Plays	Rush	Pass	Tota	οί Δνα/	G		
						,		
)		
3	228	506	657					
ECM	ECA	Det (1 10	20.20	20.20	10.40	50.00	Lg Blk
	-FUA							36 0
2-4		50.0 ()-0	0-1	2=2 (<i>J</i> -1	0-0	20 0
						s		
				2	7			
eses) ind	licate fiel	d goal wa	s made.					
No.	Yds	Avg	Long	j TB I	FC 120	50+	Blkc	I
8	308	38.5	57	1 () 4	1	0	
õ	500						•	
8 8	308	38.5	57) 4	1	Ő	
	2 2 1 1 1 1 1 1 1 1 1 1 1 1 1 1 1 1 1 1	2 0-0 2 0-0 1 0-0 1-	$\begin{array}{cccccccccccccccccccccccccccccccccccc$	2 0-0 0-0 0-0 2 0-0 0-0 0-0 1 0-0 0-0 0-0 1 0-0 0-0 0-0 1 0-0 0-0 0-0 1 0-0 0-0 0-0 1 0-0 0-0 0-0 1 0-0 0-0 0-0 1 0-0 0-0 0-0 1 0-0 0-0 0-0 1 0-0 0-0 0-0 12 2-4 11-11 0 10 2-3 8-8 1-1 Image: Constant Stress in the strestres in the str	2 0-0 0-0 0-0 0 2 0-0 0-0 0-0 0 1 0-0 0-0 0-0 0 1 0-0 0-0 0-0 0 1 0-0 0-0 0-0 0 1 0-0 0-0 0-0 0 1 0-0 0-0 0-0 0 1 0-0 0-0 0-0 0 1 0-0 0-0 0-0 0 1 0-0 0-0 0-0 0 1 0-0 0-0 0-0 0 10 2-3 8-8 1-1 0 10 2-3 8-8 1-1 0 3 144 57 946 1000 3 9 34 0 34 3 9 32 0 32 3 18 0 18 3	2 0-0 0-0 0-0 0-0 0-0 2 0-0 0-0 0-0 0 0-1 1 0-0 0-0 0-0 0 0-0 1 0-0 0-0 0-0 0 0-0 1 0-0 0-0 0-0 0 0-0 1 0-0 0-0 0-0 0 0-0 1 0-0 0-0 0-0 0 0-0 1 0-0 0-0 0-0 0 0-0 1 0-0 0-0 0-0 0 0-0 1 0-0 0-0 0-0 0 0-0 1 0-0 0-0 0-0 0 0-1 10 2-3 8-8 1-1 0 0 11 10 2-3 8-8 1-1 0 0 103 34.1 3 61 316 0 32 10.7 3.3 18 6.0 3 9 32 0 32 10.3	2 0-0 0-0 0-0 0-0 0-0 0-1 0 1 0-0 0-0 0-0 0-0 0-0 0-0 0 1 0-0 0-0 0-0 0-0 0-0 0 0-0 1 0-0 0-0 0-0 0 0-0 0 0-0 0 1 0-0 0-0 0-0 0 0-0 0 0-0 0 1 0-0 0-0 0-0 0 0-0 0 0 0 1 0-0 0-0 0-0 0 0-0 0 0 0 1 0-0 0-0 0 0 0 0 0 0 10 2-4 11-11 0-0 0 0-1 0 0 0 0 10 3 3 3 3 1 0 10 3 3 3 3 3 1 0 1 0 1 0 0 0 3 3 1 0 1 <td>2 0-0 0-0 0-0 0-0 0-0 0-0 0-0 0 1 0-0 0-0 0-0 0 0-0 0-0 0 0-1 0 1 0-0 0-0 0-0 0 0-0 0 0 0 1 0-0 0-0 0-0 0 0-0 0 0 0 1 0-0 0-0 0-0 0 0-0 0 0 0 1 0-0 0-0 0-0 0 0-0 0 0 0 1 0-0 0-0 0-0 0 0-0 0 0 0 1 0-0 0-0 0-0 0 0-1 0 0 0 10 2-3 8-8 1-1 0 0-1 0 0 0 10 2-3 8-8 1-1 0 0-1 0 0 0 1 1 0 1 1 0 1 1 0 1 1 0</td>	2 0-0 0-0 0-0 0-0 0-0 0-0 0-0 0 1 0-0 0-0 0-0 0 0-0 0-0 0 0-1 0 1 0-0 0-0 0-0 0 0-0 0 0 0 1 0-0 0-0 0-0 0 0-0 0 0 0 1 0-0 0-0 0-0 0 0-0 0 0 0 1 0-0 0-0 0-0 0 0-0 0 0 0 1 0-0 0-0 0-0 0 0-0 0 0 0 1 0-0 0-0 0-0 0 0-1 0 0 0 10 2-3 8-8 1-1 0 0-1 0 0 0 10 2-3 8-8 1-1 0 0-1 0 0 0 1 1 0 1 1 0 1 1 0 1 1 0

KICKOFFS	No.	Yds	Avg	ТВ	OB	Retn	Net	YdLn	
Dellinger, J.D.	17	1045	61.5	4	0				
Total	17	1045	61.5	4	0	237	41.6	23	
Opponents	14	826	59.0	4	2	180	39.0	26	

		Indi	ividu	al Sta	atisti	cs		
ALL PURPOSE	G	Rush	Rec	PR	KOR	IR	Tot	Avg/G
Jones, Markell	3	316	41	0	0	0	357	119.0
Young, Domonique	3	0	232	0	0	0	232	77.3
Yancey, DeAngelo	3	0	226	0	0	0	226	75.3
Kimbrough, Malik	3	0	0	50	122	0	172	57.3
Lankford-Johnson	3	63	16	0	45	0	124	41.3
Marshall, Bilal	3	0	115	0	0	0	115	38.3
Fuller, Tario	3	32	51	0	0	0	83	27.7
Robinson, Gelen	3	0	0	0	0	78	78	26.0
Herdman, Cole	3	0	78	0	0	0	78	26.0
Posey, Cameron	3	10	66	0	0	0	76	25.3
Blough, David	3	57	0	0	0	0	57	19.0
Hopkins, Brycen	3	0	51	0	0	0	51	17.0
Yancey, David	3	18	20	0	0	0	38	12.7
Phillips, Gregory	3	0	37	0	0	0	37	12.3
Worship, Richie	3	34	3	0	0	0	37	12.3
Clark, Leroy	3	0	0	0	0	17	17	5.7
Hudson, Garrett	3	0	0	0	13	0	13	4.3
Landers, Terrance	2	0	9	0	0	0	9	4.5
Burgess, Jarrett	2	0	7	0	0	0	7	3.5
Total	3	530	952	50	180	95	1807	602.3
Opponents	3	506	657	18	237	88	1506	502.0

57



GAME NOTES - at MARYLAND

						De	efensive	Statis	tics						
				-Tackles	;		Sacks	Pass			Fumb	es	Blkd		
	DEFENSIVE LEADERS	GP	Solo	Ast	Total	TFL/Yds	No-Yards	Int-Yds	BrUp	QBH	Rcv-Yds	FF	Kick	Saf	
4	Bentley, Ja'Whaun	3	14	10	24	2.0-2			1						
36	Ezechukwu, Danny	3	11	7	18										
54	Replogle, Jake	3	11	7	18	2.0-6	0.5-3								
6	Norwood, Myles	3	13	3	16				2						
21	Bailey, Markus	3	13	3	16				1						
3	Clark, Leroy	3	9	6	15	1.5-3		1-17							
1	Roberts, Brandon	3	12	2	14										
27	Mosley, Navon	3	11	3	14										
24	Cason, Tim	3	8	3	11				1						
95	Panfil, Evan	3	6	4	10	4.5-23	2.0-18								
13	Robinson, Gelen	3	6	3	9			1-78							
2	Hunte, Da'Wan	1	6	2	8	1.0-4									
1T	Wilson, Eddy	3	4	4	8	2.0-10	1.5-9				1-0				
26	Parker, C.J.	3	4	2	6										
7	Gregory, Robert	3	3	2	5										
59	Newton, Langston	2	3	2	5										
23	Hayes, Josh	3	4		4			1-0							
29	Herman, Jimmy	2	1	2	3				1						
72	King, Jason	3	1		1										
46	Johnson, Race	2		1	1										
42	Garcia, Andy	3	1		1	1.0-4	1.0-4								
35	Cook, Wes	2		1	1										
10	Phillips, Gregory	3	1		1										
5	Logan, Austin	3	1		1										
83	Dotson, Malcolm	3	1		1										
66	Criddle, Alex	3		1	1										
25	Blackmon, Antonio	3	1		1										
8	Hardy, Kamal	1		1	1				1						
11	Blough, David	3	1		1										
20	Rose, David	1	1		1										
47	Henley, Shayne	2		1	1										
45	Larkin, Austin	1	1		1	1.0-8	1.0-8								
9	Neal, Lorenzo	1	1		1										
25	Fuller, Tario	3	1		1										
	Total	3	150	70	220	15-60	6-42	3-95	7		1-0				
	Opponents	3	152	58	210	8.0-14	1-4	7-88	7	•	3-19	6			







GAME NOTES - at MARYLAND

SACKS (UA-A): Eastern Kentucky-None, Purdue-None,

TACKLES (UA-A): Eastern Kentucky-NORTHINGTON, K. 6-5; SOLOMON, Buck 5-2; OWENS, Thomas 5-2; CANADY, Jeffrey 4-3; BASCOM, Ben 5-1; GLASS, Corey 3-3; TUCKER, Jared 2-3; GRACE, Kobie 4-0; PATRICK, Aaron 3-1; GRAFFREE, P. 2-2; MOORE, Tre' 2-1; PITT, Avery 1-2; FLEMING, S. 2-0; EVANS, Taquan 0-2; BETHEL, S-1, GKAFREE, P. 2-2, MOORE, INE 2-1, PTL, AVEY 1-2, FLEMING, S. 2-0, EVANS, Taquin 0-2, BEHREL, Nigel 1-0; SMITH, Lajuan 1-0; HUPHREKSON, Z 1-0; FLOYD, C. 1-0; SKIDMORE, Kagen 0-1. Purdue-Bentley 3-6; Ezechukwu 3-6; Replogle, Jake 6-2; Norwood, Myles 4-3; Roberts 4-2; Clark, Leroy 4-1; Parker, C.J. 3-2; Wilson, Eddy 2-3; Hayex, Josh 4-0; Cason, Tim 3-1; Mosley, Navon 3-1; Newton 3-1; Bailey, Markus 3-1; Gregory, Robert 2-2; Herman, Jimmy 1-2; Panfil, Evan 0-3; Robinson, Gelen 1-0; Dotson, Malcolm 1-0; Logan, Austin 1-0; Phillips 1-0; Hardy, Kamal 0-1; Criddle, Alex 0-1; Johnson, Race 0-1; Cook, Wes 0-1.

Purdue

Game Starters: Eastern Kentucky

Pos	##	OFFENSE	Pos	##	OFFENSE
WR	88	BORDERS, Devin	WR	70	Yancey, De
WR	9	MARKUSH, Ryan	WR	50	Young
LT	79	ADEKOYA, Justin	LT	74	Patterson
LG	62	GARRETSON, Ryan	LG	72	King, Jason
С	65	STEPHENSON, Z	С	53	Barron, Kirk
RG	66	EDWARDS, Chance	RG	70	Roos, Jordan
RT	64	KOWALEWSKI, C.	RT	79	McCann, Matt
TE	18	CRIMMINS, Dan	WR	10	Phillips
SR	16	SMITH, James	WR	18	Posey, Cameron
QB	7	MAUK, Maty	QB	11	Blough, David
RB	2	SANDERS, Jared	RB	80	Jones, Markell
Pos	##	DEFENSE	Pos	##	DEFENSE
E	44	PATRICK, Aaron	Т	54	DEFENSE Replogle, Jake
E T	44 40	PATRICK, Aaron GRAFFREE, P.		54 1T	
E T T	44	PATRICK, Aaron GRAFFREE, P. PITT, Avery	Т	54	Replogle, Jake
E T	44 40 97 96	PATRICK, Aaron GRAFFREE, P.	T NG	54 1T	Replogle, Jake Wilson, Eddy Panfil, Evan Robinson, Gelen
E T T E LB	44 40 97	PATRICK, Aaron GRAFFREE, P. PITT, Avery	T NG DE	54 1T 95	Replogle, Jake Wilson, Eddy Panfil, Evan
E T E LB LB	44 40 97 96 3 53	PATRICK, Aaron GRAFFREE, P. PITT, Avery GARCIA, Xavier OWENS, Thomas CANADY, Jeffrey	T NG DE DE	54 1T 95 13	Replogle, Jake Wilson, Eddy Panfil, Evan Robinson, Gelen Bailey, Markus Bentley
E T E LB LB NB	44 40 97 96 3	PATRICK, Aaron GRAFFREE, P. PITT, Avery GARCIA, Xavier OWENS, Thomas CANADY, Jeffrey BASCOM, Ben	T NG DE DE WLB MLB NB	54 1T 95 13 21	Replogle, Jake Wilson, Eddy Panfil, Evan Robinson, Gelen Bailey, Markus
E T E LB LB NB CB	44 40 97 96 3 53 29 1	PATRICK, Aaron GRAFFREE, P. PITT, Avery GARCIA, Xavier OWENS, Thomas CANADY, Jeffrey BASCOM, Ben BETHEL, Migel	T NG DE WLB MLB NB CB	54 1T 95 13 21 4 1 24	Replogle, Jake Wilson, Eddy Panfil, Evan Robinson, Gelen Bailey, Markus Bentley
E T E LB CB S	44 40 97 96 3 53 29 1 3	PATRICK, Aaron GRAFFREE, P. PITT, Avery GARCIA, Xavier OWENS, Thomas CANADY, Jeffrey BASCOM, Ben BETHEL, Nigel OWENS, Thomas	T NG DE DE WLB MLB NB CB SS	54 1T 95 13 21 4 1 24 3D	Replogle, Jake Wilson, Eddy Panfil, Evan Robinson, Gelen Bailey, Markus Bentley Roberts
E T E LB LB NB CB	44 40 97 96 3 53 29 1	PATRICK, Aaron GRAFFREE, P. PITT, Avery GARCIA, Xavier OWENS, Thomas CANADY, Jeffrey BASCOM, Ben BETHEL, Migel	T NG DE WLB MLB NB CB	54 1T 95 13 21 4 1 24	Replogle, Jake Wilson, Eddy Panfil, Evan Robinson, Gelen Bailey, Markus Bentley Roberts Cason, Tim

Eastern Kentucky: 4-CONEY, Bennie, 5-WILLIAMS, D., 6-ENYENIHI, Henry, 11-CREAMER, Neiko, 12-FLOYD, C., 14-SWAFFORD, Tyler, 19-WRZUSZCZAK, K., 20-THOMAS, Ethan, 22-HOPKINS, K., 23-MCCLESKY, Daryl, 24-TUCKER, Jared, 25-MORE, Tr-, 38-GRACE, Kobie, 41-REED, Fric, 43-PAUL Dan, 45-GLASS, Corey, 46-HOFMAN, Ben, 47-BUTLER, Logan, 48-WAIDEN, Kamaree, 49-LOWE, Damon, 52-HUMPHREY, C., 55-EVANS, Taquan, 56-SMITH, Laluan, 58-HOWARD, Matt, 75-SIMPSON, D., 76-WILLIMSY, Lucas, 28-CARBERA, Alex, 83-REID, Bailly, 84-FOGLE, Cameron, 84-6-EVID/D07, Jon, 86-MALONE, Tyler, 87-CLARK, Matt, 89-SCHMERBER, C., 91-FLEMING, S., 93-BURGY-VANHOOSE, 8-EVIDMORE, Yaong 48-EKIN (UNIC) 95-SKIDMORE, Kagen, 98-JEAN LOUIS, L.

Purdue: 1W-Landers, 10-Knox, D.J., 2C-Blackmon, 2O-Sindelar, 2W-Mahoungou, 3O-Marshall, Bilal, 3R-Worship, Richie, 5L: Vacoobi, 5D-Logan, Austin, 6T-Criddle, Alex, 7D-Gregory, Robert, 8D-Hardy, Kamal, 9O-Kimbrough, 14-Faison, Tim, 16-Hudson, Garrett, 23-Hayes, Josh, 25-Fuller, Tairo, 26-Parker, C.J., 28-Yancey, David, 29-Herman, Jimmy, 31-Schopper, Joe, 35-Cook, Wes, 36-Ezechukwu, 37-Lankford-Johnso, 42-Garcia, Andy, 46-Johnson, Race, 47-Henley, Shayne, 55-Mendez, Michael, 56-Cook, Wyatt, 59-Newton, 64-Daniels, Johnny, 65-Makowski, Ben, 66-Cermin, Cameron, 68-Truit, Peyton, 75-Neal, Jalen, 80-Burgess, 82-Buckman, Wade, 83-Dotson, Malcolm, 84-Trussell, Jess, 85-Dellinger, J.D., 88-Herdman, Cole,

SACKS (UA-A): Cincinnati-None, Purdue-Garcia, Andv 1-0.

TACKLES (UA-A): Cincinnati-WILSON, Eric 7-2; JACOBS, Carter 6-1; GILBERT, Tyrell 5-0; KINARD, Antonio 3-2; MOUHON, Kevin 3-1; STEPHENS, L. 3-0; BROUGHTON, C. 3-0; PACE, Alex 2-1; COLEMAN, Grant 2-1; THOMAS, Alex 2-0; BANSCHBACH, C. 2-0; EDWARDS, Zach 2-0; WRIGHT, Bryan 1-1; TYSON, Mike 1-1; FITZ, Kimoni 1-1; GREEN, Tion 1-1; COPELAND, M. 1-1; BUCKLEY, D. 1-1. Purdue-Bailey, Markus 7-2; Bentley 5-3; Norwood, Myles 6-0; Mosley, Navon 4-2; Replogle, Jake 3-3; Robinson, Gelen 3-3; Clark, Leroy 2-4; Ezechukwu 4-1; Cason, Tim 3-1; Roberts 3-0; Panfil, Evan 1-1; Rose, David 1-0; Wilson, Eddy 1-0; Garcia, Andy 1-0; King, Jason 1-0; Gregory, Robert 1-0; Newton 0-1; Henley, Shayne 0-1.

Game Starters

Cinci	nnati		Purd	Je	
Pos	##	OFFENSE	Pos	##	OFFENSE
WR	1	LEWIS, Kahlil	WR	70	Yancey, De
WR	84	COLE, Nate	WR	50	Young
LT	79	STOUT, Ryan	LT	74	Patterson
LG	54	MINOR, Keith	LG	72	King, Jason
С	59	BOND, Deyshawn	С	53	Barron, Kirk
RG	73	LEAHY, Ryan	RG	70	Roos, Jordan
RT	71	CUNNINGHAM, K.	RT	79	McCann, Matt
TE	81	DOWDY, DJ	TE	88	Herdman, Cole
WR	21	GRAY, Devin	WR	18	Posey, Cameron
QB	8	MOORE, Hayden	QB	11	Blough, David
RB	7	GREEN, Tion	RB	80	Jones, Markell
Pos	##	DEFENSE	Pos	##	DEFENSE
E	51	FITZ, Kimoni	Т	54	Replogle, Jake
Т	96	BROUGHTON, C.	NG	1T	Wilson, Eddy
Т	99	PACE, Alex	E	95	Panfil, Evan
Е	56	WILSON, Mark	RE	13	Robinson, Gelen
WLB	23	WILSON, Eric	WLB	21	Bailey, Markus
MLB	45	JENKINSON, B.	MLB	4	Bentley
SLB	5	TYSON, Mike	NB	1	Roberts
CB	13	COLEMAN, Grant	CB	24	Cason, Tim
S	4	EDWARDS, Zach	SS	3D	Clark, Leroy
S	2	GILBERT, Tyrell	FS	27	Mosley, Navon
CB	9	STEPHENS, L.	CB	6	Norwood, Myles

Cincinnati: 1J-JOHNSON, Avery, 2R-ROLLINS, Jerron, 5B-BOONE, Mike, 6-JOHNSON, T., 9J-JONES, Ryan, 10-THOMAS, Alex, 15-BEARD, Brayden, 16-GANTZ, Andrew, 18-COGSWELL, Tyler, 19-PIERCE, Davin, 20-JACOBS, Carter, 22-BUCKLEY, D., 24-CLEMENTS, Malik, 25-BANSCHBACH, C., 26-GERACI, Sam, 30-MURPHY, Chris, 41-VINCENT, Jon, 42-KINARD, Antonio, 44-COPELAND, M., 46-YOUNG, Perry, 47-BRAZILE, Landon, 48-MOUHON, Kevin, 64-STEUR, Will, 66-NIEHAUS, David, 72-CAMPBELL, G., 83-DEGUARA, Josiah, 94-BURTON, Chris, 95-WRIGHT, Bryan, 98-JOHNSON, Lyndon.

Purdue: 1W-Landers, 2X-Shuman, Brandon, 2C-Blackmon, 2W-Mahoungou, 3R-Worshin, Richie, 3O-Marshall, Bilal, Fulder, IW-Landers, Z.A.Shulhari, Bandoh, Z.C.Bokmini, Z.Wakamoli, G.K.Washidi, K.M.B.Shuller, S.G.Wakamoli, A. K. Shukamoli, A. K. Shukamoli, S.K. Wakamoli, S.K. Wakam 46-Johnson, Race, 47-Henley, Shayne, 55-Mendez, Michael, 56-Cook, Wyatt, 59-Newton, 65-Makwski, Ben, 66-Cermin, Cameron, 75-Neal, Jalen, 80-Burgess, 83-Dotson, Malcolm, 84-Trussell, Jass, 85-Dellinger, J.D., 89-Hopkins, Brycen.

Box Score (Final) Purdue Football Eastern Kentucky vs Purdue (Sept 3, 2016 at West Lafayette, Ind.)

Score by Quarters	1	2	3	4	Total
Eastern Kentucky	8	10	0	6	24
Purdue	21	7	0	17	45

Time 13:04

- 10:13
- Scoring play PUR Jones, Markell 3 yd run (Dellinger, J.D. kick), 6-64 1:56 PUR Blough, David 1 yd run (Dellinger, J.D. kick), 4-23 1:38 PUR Robinson, Gelen 78 yd interception return (Dellinger, J.D. kick) EKU CRIMMINS, Dan 10 yd pass from CONEY, Bennie (CREAMER, Neiko rush), 8-72 2:41 03:31 00:50
- 2nd
- 4th
- 00:50
 EKU CRIMMINS, Dan 10 yq pass from CONEY, Bennie (CREAMER, Neiko rush), 8-72 2:41

 10:04
 PLR Yancey, De 35 yd pass from Blough, David (Dellinger, J.D. kick), 4-50 1:20

 06:07
 EKU WILLIAMS, Lucas 35 yd field goal, 14-61 3:57

 02:04
 EKU HIOMAS, Ethan 10 yd run (WILLIAMS, Lucas kick), 8-47 2:23

 12:48
 PUR Blough, David 1 yd run (Bellinger, J.D. kick), 10-61 3:41

 04:35
 PUR Dellinger, J.D. 30 yd field goal, 13-66 6:24

 04:23
 PUR Lankford-Johnso 48 yd run (Dellinger, J.D. kick), 2-54 0:17

 01:34
 EKU FOGLE, Cameron 2 yd pass from SWAFFORD, Tyler (SWAFFORD, Tyler pass failed), 11-78 2:49

	EKU	PUR
FIRST DOWNS	22	25
RUSHES-YARDS (NET)	47-176	39-261
PASSING YDS (NET)	222	251
Passes Att-Comp-Int	37-20-3	44-26-1
TOTAL OFFENSE PLAYS-YARDS	84-398	83-512
Fumble Returns-Yards	0-0	0-0
Punt Returns-Yards	2-16	26
Kickoff Returns-Yards	7-160	3-76
Interception Returns-Yards	1-0	3-95
Punts (Number-Avg)	7-43.6	5-42.6
Fumbles-Lost	1-1	2-0
Penalties-Yards	4-39	2-17
Possession Time	27:45	32:15
Third-Down Conversions	10 of 20	8 of 17
Fourth-Down Conversions	1 of 1	1 of 2
Red-Zone Scores-Chances	4-5	4-5
Sacks By: Number-Yards	0-0	0-0

RUSHING: Eastern Kentucky-THOMAS, Ethan 17-60; MAUK, Maty 8-39; ENYENIHI, Henry 6-35; CONEY, Bennie 6-16; HOPKINS, K. 5-15; McCLESKY, Daryl 5-11. Purdue-Jones, Markell 24-145; Lankford-Johnso 4-58; Worship, Richie 4-20; Blough, David 4-18; Fuller, Tario 2-16; Posey, Cameron 1-4.

PASSING: Eastern Kentucky-CONEY, Bennie 13-23-0-158; MAUK, Maty 2-7-2-18; SWAFFORD, Tyler 5-6-0-46; SMITH, James 0-1-1-0. Purdue-Blough, David 25-43-1-245; Sindelar 1-1-0-6.

RECEIVING: Eastern Kentucky-BORDERS, Devin 7-77; SMITH, James 3-39; CREAMER, Neiko 3-26; MARKUSH, Ryan 2-34; FOGLE, Cameron 2-9; CLARK, Matt 1-17; PAUL, Dan 1-10; CRIMMINS, Dan 1-10. Purdue-Young 8-74; Posey, Cameron 5-41; Jones, Martell 4-24; Fuller, Tario 3-32; Marshall, Bilal 2-16; Yancey, De 1-35; Herdman, Cole 1-22; Burgess 1-4; Worship, Richie 1-3.

INTERCEPTIONS: Eastern Kentucky-BETHEL, Nigel 1-0. Purdue-Robinson, Gelen 1-78; Clark, Leroy 1-17;

FUMBLES: Eastern Kentucky-THOMAS, Ethan 1-1. Purdue-Jones, Markell 1-0; Fuller, Tario 1-0.

Eastern Kentucky (0-1) vs. Purdue (1-0) Date: Sept 3, 2016 • Site: West Lafayette, Ind. • Stadium: Ross-Ade Attendance: 32074

Kickoff time: 12:01pm • End of Game: 3:40pm • Total elapsed time: 3:39 Officials: Referee: Larry Smith; Umpire: John Hanneke; Linesman: Kole Knueppel; Line judge: Robert Davis; Back judge: Jake Kemp; Field judge: Phil Hicks; Side judge: Edward Smith; Center judge: Tom Riepenhoff; Temperature: 70 F • Wind: ENE 7mph • Weather: Sunny

Box Score (Final) Purdue Football Cincinnati vs Purdue (Sep 10, 2016 at West Lafayette, Ind.)

Score by Quarters	1	2	3	4	Total
Cincinnati	7	14	3	14	38
Purdue	0	7	0	13	20

	CIN	PUR
FIRST DOWNS	22	29
RUSHES-YARDS (NET)	46-262	25-103
PASSING YDS (NET)	250	401
Passes Att-Comp-Int	32-19-0	57-32-5
OTAL OFFENSE PLAYS-YARDS	78-512	82-504
umble Returns-Yards	0-0	0-0
Punt Returns-Yards	1-2	1-5
lickoff Returns-Yards	2-24	3-39
nterception Returns-Yards	5-53	0-0
unts (Number-Avg)	5-40.6	3-31.7
umbles-Lost	1-0	1-0
enalties-Yards	5-45	2-24
ossession Time	30:17	29:43
hird-Down Conversions	13 of 21	10 of 17
ourth-Down Conversions	2 of 2	1 of 1
ed-Zone Scores-Chances	4-4	2-4

RUSHING: Cincinnati-LEWIS, Kahlil 1-79; BOONE, Mike 18-78; MOORE, Hayden 8-58; GREEN, Tion 16-53; DEGUARA, Josiah 1-minus 2; TEAM 2-minus 4. Purdue-Jones, Markell 15-47; Blough, David 3-33; Yancey, David 2-9; Fuller, Tario 3-5; Posey, Cameron 1-5; Worship, Richie 1-4.

PASSING: Cincinnati-MOORE, Hayden 19-32-0-250. Purdue-Blough, David 32-57-5-401.

RECEIVING: Cincinnati-COLE, Nate 6-81; GRAY, Devin 4-56; GREEN, Tion 4-39; LEWIS, Kahlil 2-32; BOONE, Mike 2-22; DOWDY, D1 1-20. Purdue-Young 8-136; Yancey, De 7-113; Phillips 3-37; Herdman, Cole 3-36; Jones, Markell 3-2; Fuller, Tario 2-19; Marshall, Bilal 2-17; Yancey, David 1-20; Landers 1-9; Posey, Cameron 1-9; Burgess 1-3.

INTERCEPTIONS: Cincinnati-TYSON, Mike 3-27; GILBERT, Tyrell 1-26; THOMAS, Alex 1-0. Purdue-None.

FUMBLES: Cincinnati-BEARD, Brayden 1-0. Purdue-Jones, Markell 1-0.

Cincinnati (2-0) vs. Purdue (1-1) Date: Sep 10, 2016 • Site: West Lafayette, Ind. • Stadium: Ross-Ade Attendance: 33068

Kickoff time: 12:01 pm • End of Game: 03:26 pm • Total elapsed time: 3:25 Officials: Referee: Michael Roche; Umpire: Jeff Akers; Linesman: Adam Loudin; Line judge: Lance Thompson; Back judge: M. Griffith; Field judge: Ben Vasconcells; Side judge: Ken Bushey; Center judge: A. Calabrese; Temperature: 71 F • Wind: WSW 5MPH • Weather: Overcast





- Qtr
 Time
 Scoring play

 1st
 08:07
 CIN COLE, Nate 5 yd pass from MOORE, Hayden (GANTZ, Andrew kick), 3-85 1:05

 2nd
 13:58
 CIN MOORE, Hayden 9 yd run (GANTZ, Andrew kick), 13-80 3:36

 10:30
 PUR Young 19 yd pass from Blough, David (Dellinger, J.D. kick), 9-82 3:28

 06:19
 CIN DOWDY, D1 20 yd pass from MOORE, Hayden (GANTZ, Andrew kick), 11-75 4:11

 10 6:00
 CIN GANTZ, Andrew 26 yd field goal, 13-79 5:50

 4th
 14:10
 CIN COLE, Nate 28 yd pass from MOORE, Hayden (GANTZ, Andrew kick), 2-32 0:38

 10:48
 PUR Worship, Richie 4 yd run (Blough, David pass fialed), 11-65 3:22

 07:21
 PUR Yancey, De 36 yd pass from Blough, David (Dellinger, J.D. kick), 4-80 1:11

 02:19
 CIN MOORE, Hayden 23 yd run (GANTZ, Andrew kick), 7-49 2:37



Box Score (Final) Purdue Football Nevada vs Purdue (Sep 24, 2016 at West Lafayette, Ind.)

Score by Quarters	1	2	3	4	Total
Nevada	7	7	0	0	14
Purdue	0	10	7	7	24

 Qtr
 Time
 Scoring play

 1st
 05:00
 NEV - HENDERSON, H. 15 yd pass from STEWART, Tyler (ZUZO, Brent kick), 10-61 4:47

 2nd
 13:10
 PUR - Dellinger, J.D. 36 yd field goal, 15-58 6:50

 05:56
 NEV - BUTLER, James 6 yd pass from STEWART, Tyler (ZUZO, Brent kick), 3-20 1:19

 01:20
 PUR - Marshall, Bilal 48 yd pass from Blough, David (Dellinger, J.D. kick), 7-80 1:42

 310
 08:03
 PUR - Janes, Markell 5 yd run (Dellinger, J.D. kick), 1-24 9 4:17

 4th
 01:17
 PUR - Hopkins, Brycen 51 yd pass from Blough, David (Dellinger, J.D. kick), 6-80 2:59

	NEV	PUR
FIRST DOWNS	18	25
RUSHES-YARDS (NET)	33-68	44-166
PASSING YDS (NET)	185	300
Passes Att-Comp-Int	33-23-0	31-21-1
TOTAL OFFENSE PLAYS-YARDS	66-253	75-466
Fumble Returns-Yards	1-19	0-0
Punt Returns-Yards	0-0	3-51
Kickoff Returns-Yards	4-53	2-65
Interception Returns-Yards	1-35	0-0
Punts (Number-Avg)	5-45.8	0-0.0
Fumbles-Lost	0-0	3-3
Penalties-Yards	1-10	4-50
Possession Time	28:09	31:51
Third-Down Conversions	9 of 15	11 of 15
Fourth-Down Conversions	0 of 0	2 of 3
Red-Zone Scores-Chances	2-4	2-4
Sacks By: Number-Yards	1-4	5-38

RUSHING: Nevada-BUTLER, James 14-38; STEWART, Tyler 15-10; MUHAMMAD, Ahki 1-9; KINCAIDE, J. 2-7; GANGI, Ty 1-4. Purdue-Jones, Markell 22-124; Fuller, Tario 4-11; Worship, Richie 4-10; Yancey, David 1-9; Blough, David 7-6; Lankford-Johnso 5-5; Posey, Cameron 1-1.

PASSING: Nevada-STEWART, Tyler 22-29-0-178; TEAM 0-2-0-0; GANGI, Ty 1-2-0-7. Purdue-Blough, David 21-30-1-300; Marshall, Bilal 0-1-0-0.

RECEIVING: Nevada-BUTLER, James 6-44; DEMPS, Wyatt 5-41; HENDERSON, H. 4-35; RICHARDSON, J. 4-35; CELIS, Andrew 3-21; GIPSON, Jarred 1-9. Purdue-Yancey, De 7-78; Marshall, Bilal 5-82; Young 3-22; Posey, Cameron 2-16; Hopkins, Brycen 1-51; Herdman, Cole 1-20; Lankford-Johnso 1-16; Jones, Markell 1-15.

INTERCEPTIONS: Nevada-SAWYER, Jaden 1-35. Purdue-None.

FUMBLES: Nevada-None. Purdue-Jones, Markell 2-2; Lankford-Johnso 1-1.

Nevada (2-2) vs. Purdue (2-1) Date: Sep 24, 2016 • Site: West Lafayette, Ind. • Stadium: Ross-Ade Attendance: 41607

Kickoff time: 12:01 pm • End of Game: 3:04 • Total elapsed time: 3:03 Officials: Referee: Mike Canono, Umpire: Ed Feaster; Linesman: John Wiercinski; Line judge: John Quinn; Back judge: Todd Ransom; Field judge: Gary Powers; Side judge: Sott McElwee; Center judge: Patrick Holt; Temperature: 68 F • Wind: E 7 mph • Weather: Mostly Cloudy

GAME NOTES - at MARYLAND

SACKS (UA-A): Nevada-RUSH, Korey 1-0. Purdue-Wilson, Eddy 1-1; Panfil, Evan 2-0; Larkin, Austin 1-0; Replogle, Jake 0-1.

TACKLES (UA-A): Nevada-BERTRANDO, Alex 9-2; RUFUS, Asauni 8-1; CHOUDJA, P. 7-1; SEWELL, Gabe 4-1; Harchells (0rA): Nevada/Berkerkindb, Alex 2-2; Kordo, Sadalii 8-1; ChOUDA; P. 7-1; Sewellt, Gabe 4-1; MITCHELL; 4-0; MEYER, Kalei 3-1; JOHNSON, K. 3-1; BABER, Dameon 2-2; RUSH, Korey 2-1; SILVA, Jordan 1-2; WILSON, Travis 2-0; MCDADE, Jarius 2-0; REED, Malik 2-0; SAWYER, Jaden 2-0; SEKONA, Hausia 1-1; MUHAMMAD, EJ 1-1; MOODY, Elijah 1-0; FARNSWORTH, Wes 1-0; LEALAO, Nakita 0-1; ZUZO, Brent 0-1. Purdue-Hunte, Da'Wan 6-2; Bentley 6-1; Roberts 5-0; Panfil, Evan 5-0; Ezechukwu 4-0; Mosley, Navon 4-0; Clark, Leroy 3-1; Replogle, Jake 2-2; Norwood, Myles 3-0; Bailey, Markus 3-0; Cason, Tim 2-1; Robinson, Gelen 2-0; Wilson, Eddy 1-1; Parker, C.J. 1-0; Fuller, Tario 1-0; Larkin, Austin 1-0; Blackmon 1-0; Neal, Lorenzo 1-0; Blough, David 1-0.

Purdue

Game Starters:

Nevada

	ua		Puru	le	
Pos	##	OFFENSE	Pos	##	OFFENSE
WR	19	DEMPS, Wyatt	WR	70	Yancey, De
WR	83	CELIS, Andrew	WR	50	Young
LT	79	HENRY, Jacob	LT	75	Neal, Jalen
LG	72	MACAULEY, J.	LG	72	King, Jason
С	62	GOLTRY, Nathan	С	53	Barron, Kirk
RG	63	ECHEVERIA, D.	RG	70	Roos, Jordan
RT	73	CORBETT, Austin	RT	66	Cermin, Cameron
TE	47	GIPSON, Jarred	TE	88	Herdman, Cole
WR	84	RICHARDSON, J.	WR	18	Posey, Cameron
QB	15	STEWART, Tyler	QB	11	Blough, David
RB	20	BUTLER, James	RB	80	Jones, Markell
Pos	##	DEFENSE	Pos	##	DEFENSE
Pos E	## 90	DEFENSE REED, Malik	Pos T	## 54	DEFENSE Replogle, Jake
E T T	90 91 99	REED, Malik	T NG E	54	Replogle, Jake Wilson, Eddy Panfil, Evan
E T T E	90 91 99 95	REED, Malik MEYER, Kalei RUSH, Korey CHOUDJA, P.	T NG E RE	54 1T 95 13	Replogle, Jake Wilson, Eddy Panfil, Evan Robinson, Gelen
E T T	90 91 99	REED, Malik MEYER, Kalei RUSH, Korey	T NG E	54 1T 95	Replogle, Jake Wilson, Eddy Panfil, Evan
E T T E	90 91 99 95	REED, Malik MEYER, Kalei RUSH, Korey CHOUDJA, P.	T NG E RE	54 1T 95 13	Replogle, Jake Wilson, Eddy Panfil, Evan Robinson, Gelen
E T T E LB	90 91 99 95 56	REED, Malik MEYER, Kalei RUSH, Korey CHOUDJA, P. BERTRANDO, Alex	T NG E RE WLB	54 1T 95 13 21	Replogle, Jake Wilson, Eddy Panfil, Evan Robinson, Gelen Bailey, Markus
E T E LB CB	90 91 99 95 56 8	REED, Malik MEYER, Kalei RUSH, Korey CHOUDJA, P. BERTRANDO, Alex SAWYER, Jaden	T NG E RE WLB MLB	54 1T 95 13 21 4	Replogle, Jake Wilson, Eddy Panfil, Evan Robinson, Gelen Bailey, Markus Bentley
E T E LB CB LB CB FS	90 91 99 95 56 8 7 26 2	REED, Malik MEYER, Kalei RUSH, Korey CHOUDJA, P. BERTRANDO, Alex SAWYER, Jaden SEWELL, Gabe	T NG E RE WLB MLB CB CB SS	54 1T 95 13 21 4 1 2D 26	Replogle, Jake Wilson, Eddy Panfil, Evan Robinson, Gelen Bailey, Markus Bentley Roberts
E T E LB CB LB CB	90 91 99 95 56 8 7 26	REED, Malik MEYER, Kalei RUSH, Korey CHOUDJA, P. BERTRANDO, Alex SAWYER, Jaden SEWELL, Gabe JOHNSON, K.	T NG E RE WLB MLB CB CB	54 1T 95 13 21 4 1 2D	Replogle, Jake Wilson, Eddy Panfil, Evan Robinson, Gelen Bailey, Markus Bentley Roberts Hunte, Da'Wan
E T E LB CB LB CB FS	90 91 99 95 56 8 7 26 2	REED, Malik MEYER, Kalei RUSH, Korey CHOUDJA, P. BERTRANDO, Alex SAWYER, Jaden SEWELL, Gabe JOHNSON, K. RUFUS, Asauni	T NG E RE WLB MLB CB CB SS	54 1T 95 13 21 4 1 2D 26	Replogle, Jake Wilson, Eddy Panfil, Evan Robinson, Gelen Bailey, Markus Bentley Roberts Hunte, Da'Wan Parker, C.J.

Nevada: 08-CHRISTIAN, D., 3-MUHAMMAD, Ahki, 4-MUHAMMAD, EJ, 6-GANGI, Ty, 10-JACKSON, L.J., 12-HENDERSON, H., 17-JOSEPH, Jarid, 18-MOODY, Elijah, 22-LYNCH, Akeel, 23-MOORE, Kelton, 24-KINCAIDE, J., 31-UZOMA, Randy, 33-WIGHT, Blake, 34-WILSON, Travis, 35-BRAND, Riley, 38-LACADEN, Jacob, 40-ZUZO, Brent, 42-FANNSWORTH, Wes, 45-CARROW, Austin, 46-BOY, Aex, 50-PAULHUS, Austin, 53-ROSENTRETER, T., 55-LEALAO, Nakita, 64-KREPSZ, Sean, 78-MCDADE, Jarius, 81-GONZALEZ, V., 82-MELCHER, Tucker, 86-SCOTT, Brandon, 93-SILVA, Jordan, 96-SEKONA, Hausia.

Purdue: 2C-Blackmon, 2W-Mahoungou, 3R-Worship, Richie, 3D-Clark, Leroy, 3O-Marshall, Bilal, 4R-Beeler, Lane, Fulder 20 blockmini , Al' Handungu, Jir Holang, Kuler 30 Kang, Ediry, 30 Haasaan, Dao, Holen, Deer, Ed 50-Logan, Austin, 6T-Criddle, Alex, 7D-Gregory, Robert, 9D-Neal, Lorenzo, 90-Kimbrough, 10-Phillips, 16-Hudson, Garrett, 23-Hayes, Josh, 24-Cason, Tim, 25-Fuller, Tario, 28-Yancey, David, 29-Herman, Jimmy, 31-Schopper, Joe, 35-Cook, Wes, 36-Ezechukwu, 37-Lankford-Johnso, 41-Thieneman, J., 42-Garcia, Andy, 45-Larkin, Austin, 55-Mendez, Michael, 65-Makowski, Ben, 83-Dotson, Malcolm, 84-Trussell, Jess, 85-Dellinger, J.D., 89-Hopkins, Brycen.





GAME NOTES - at MARYLAND

Purdue Game Highs

INDIVIDUAL

Rushes	24	Markell Jones, vs. Eastern Kentucky
Yards Rushing		
TD Rushes	2	David Bloguh, vs. Eastern Kentucky
Long Rush		Brian Lankford-Johnson, vs. Eastern Kentucky
Pass Attempts		David Blough, vs. Cincinnati
Pass Completions		
Yards Passing		David Blough, vs. Cincinnati
TD Passes	2	David Blough, Twice
Long Pass	51	David Blough, vs. Nevada
Receptions	8	Domonique Young, Twice
Yards Receiving		Domonique Young, vs. Cincinnati
TD Receptions	1	
Long Reception	51	Brycen Hopkins, vs. Nevada
		J.D. Dellinger, Twice
		J.D. Dellinger, vs. Nevada
Punts	5	Joe Schopper, vs. Eastern Kentucky
Punting Avg		Joe Schopper, vs. Eastern Kentucky
Long Punt		Joe Schopper, vs. Eastern Kentucky
		Malik Kimbrough, vs. Cincinnati
		Malik Kimbrough, vs. Nevada
		Three Times
		Evan Panfil, vs. Nevada
Tackles For Loss	4.0	Evan Panfil, vs. Nevada
Interceptions	Le	roy Clark, Josh Hayes and Gelen Robinson vs. Eastern Kentucky

TEAM

	,	
		vs. Nevada
Yards Rushing		vs. Eastern Kentucky
		vs. Eastern Kentucky
TD Rushes	4	vs. Eastern Kentucky
Pass Attempts		vs. Cincinnati
Pass Completions		vs. Cincinnati
Yards Passing		vs. Cincinnati
Yards Per Pass	9.7	vs. Nevada
		Twice
Total Plays		vs. Eastern Kentucky
Total Offense		vs. Eastern Kentucky
Yards Per Play	6.2	vs. Nevada
Points	45	vs. Eastern Kentucky
Sacks By	5	vs. Nevada
First Downs		vs. Cincinnati
Penalties	4	vs. Nevada
Penalty Yards		vs. Nevada
Turnovers	5	vs. Cincinnati
Interceptions By	3	vs. Eastern Kentucky





GAME NOTES - at MARYLAND

Opponent Game Highs

INDIVIDUAL

Rushes		
Yards Rushing	79	
TD Rushes	2	
Long Rush	79	
Pass Attempts		
Pass Completions		
Yards Passing	250	
TD Passes		
Long Pass		
Receptions	7	Devin Borders, Eastern Kentucky
Yards Receiving		Nate Cole, Cincinnati
		Nate Cole, Cincinnati
		Devin Gray, Cincinnati
		Twice
Long Field Goal		Lucas Williams, Eastern Kentucky
		Keith Wurzuszczak, Eastern Kentucky
Punting Avg	45.8	Alex Boy, Nevada
Long Punt	59	Alex Boy, Nevada
Long Punt Return	8	Kiante Northington, Eastern Kentucky
Long Kickoff Return		Jared Sanders, Eastern Kentucky
Tackles		Twice
Tackles For Loss	1.0	
Interceptions	3	Mike Tyson, Cincinnati

TEAM

	. =/	
Rushes	47	Eastern Kentucky
Yards Rushing	262	Cincinnati
Yards Per Rush	5.7	Cincinnati
TD Rushes	2	Cincinnati
Pass Attempts	37	Eastern Kentucky
Pass Completions	23	Eastern Kentucky Nevada
Yards Passing	250	Cincinnati
Yards Per Pass	7.8	Cincinnati
TD Passes		Cincinnati
		Eastern Kentucky
		Cincinnati
		Cincinnati
Points	38	Cincinnati
Sacks Bv	1	Cincinnati Nevada
First Downs	22	Twice
		Cincinnati
		Cincinnati
Turnovers	. 4	Eastern Kentucky





GAME NOTES - at MARYLAND

Game-By-Game Starters

Offensive Starters	s										
Opponent	WR	WR	LT	LG	С	RG	RT	WR/TE	QB	WR	RB
Eastern Kentucky	De. Yancey	Posey	Patterson	King	Barron	Roos	McCann	Phillips (WR)	Blough	Young	Jones
Cincinnati	De. Yancey	Posey	Patterson	King	Barron	Roos	McCann	Herdman (TE)	Blough	Young	Jones
Nevada	De. Yancey	Posey	Neal	King	Barron	Roos	Cermin	Herdam (TE)	Blough	Young	Jones
Maryland											
Illinois											
lowa											
Nebraska											
Penn State											
Minnesota											
Northwestern											
Wisconsin											
Indiana											

Defensive Starters

Opponent	DT	NG	DE	DE	Will	Mike	Buck/NB	CB	SS	FS	CB	
Eastern Kentucky	Replogle	Wilson	Panfil	Robinson	Bailey	Bentley	Roberts (NB)	Cason	Clark	Mosley	Norwood	
Cincinnati	Replogle	Wilson	Panfil	Robinson	Bailey	Bentley	Roberts (NB)	Cason	Clark	Mosley	Norwood	
Nevada	Replogle	Wilson	Panfil	Robinson	Bailey	Bentley	Roberts (NB)	Hunte	Parker	Mosley	Norwood	
Maryland	1 0									2		
Illinois												
lowa												
Nebraska												
Penn State												
Minnesota												
Northwestern												
Wisconsin												
Indiana												

Year-By-Year Career Starts

	OFFENSE						DEFE	NSE				
<u>Player</u>	13	14	15		Total	<u>Player</u>	13	14	15	16	Total	
Jordan Roos	6	12	12	3	33	Jake Replogle	0	12	12	3	27*	
Jason King	5	12	11	3	31	Ja'Whaun Bentley		12	5	3	20	
DeAngelo Yancey	5	8	12	3	28	Leroy Clark	2	2	12	2	18	
Cameron Cermin	0	8	12	1	21	Danny Ezechukwu		6	12	0	18	
Cameron Posey	4	3	5	3	15	Jimmy Herman	1	8	7	0	16	
David Blough		_	8	3	11	Evan Panfil	1	0	12	3	16	
Domonique Young		—	7	3	10	Andy James Garcia	0	0	9	0	9	
Markell Jones		—	6	3	9	Robert Gregory	0	0	9	0	9	
Gregory Phillips		2	5	1	8	Gelen Robinson		0	7	3	10*	
D.J. Knox		0	6	0	6	Antoine Miles		0	6	0	6	
Martesse Patterson		—	3	2	5	Brandon Roberts		_	3	3	6*	
Kirk Barron		_	1	3	4	Markus Bailey		_	_	3	3*	
Cole Herdman			2	2	4	Da'Wan Hunte		1	1	1	3	
Matt McCann				2	2	Navon Mosley			—	3	3*	
Jarrett Burgess			1	0	1	Myles Norwood			0	3	3*	
Keyante Green		1	0	0	1	Eddy Wilson		_	0	3	3*	
Bilal Marshall	1	0	0	0	1	Tim Cason		_	0	2	2	
Jalen Neal				1	1	Garrett Hudson		0	2	0	2	
						Austin Logan	0	1	0	0	1	
* denotes consecutive starts.						C.J. Parker	—		—	1	1	

* denotes consecutive starts.





GAME NOTES - at MARYLAND

2016 Purdue Touchdown Breakdown

<u>Yards</u>	No. of TD	Length of Drive	Time of Possession	TD Drives
1-9	5	0	0:01-0:59	1
10-19	1	0	1:00-1:30	2
20-29	0	1	1:31-1:59	3
30-39	2	0	2:00-2:59	1
40-49	2	1	3:00-3:59	3
50-59	1	2	4:00-4:59	1
60-69	0	3	5:00-5:59	0
70-79	0	0	6:00-6:59	0
80-89	0	4	7:00+	0
90+	0	0	<u>OT</u>	0
Totals	11	11	Totals	11
Longest TD: 51	I-yard pass, Blough to I	Hopkins vs. Nevada	Shortest TD Drive Time: 0:17 vs. Ea	astern Kentucky
Shortest TD: 1			Longest TD Drive Time: 4:17 vs. Ne	evada
Avg. yds on TD) Drives: 62.5		Avg. TD Drive Time: 2:21	
Plavs on TD Dr	rives	TDs	Non-Offensive Touchdowns	
<u>Plays on TD Dı</u> 1 Play	rives	TDs 0	Non-Offensive Touchdowns Gelen Robinson 78-yard interception r	eturn vs. Eastern Kentucky
1 Play	rives		Non-Offensive Touchdowns Gelen Robinson 78-yard interception r	eturn vs. Eastern Kentucky
	rives			eturn vs. Eastern Kentucky
1 Play 2 Plays 3 Plays	rives			eturn vs. Eastern Kentucky
1 Play 2 Plays	rives			eturn vs. Eastern Kentucky
1 Play 2 Plays 3 Plays 4 Plays	rives			eturn vs. Eastern Kentucky
1 Play 2 Plays 3 Plays 4 Plays 5 Plays	rives			eturn vs. Eastern Kentucky
1 Play 2 Plays 3 Plays 4 Plays 5 Plays 6 Plays	rives			eturn vs. Eastern Kentucky
1 Play 2 Plays 3 Plays 4 Plays 5 Plays 6 Plays 7 Plays	rives			eturn vs. Eastern Kentucky
1 Play 2 Plays 3 Plays 4 Plays 5 Plays 6 Plays 7 Plays 8 Plays	rives			eturn vs. Eastern Kentucky
1 Play 2 Plays 3 Plays 4 Plays 5 Plays 6 Plays 7 Plays 8 Plays 9 Plays	rives			eturn vs. Eastern Kentucky
1 Play 2 Plays 3 Plays 4 Plays 5 Plays 6 Plays 7 Plays 8 Plays 9 Plays 10 Plays 11+ Plays	rives • by Plays: 2 vs. Easte	0 1 0 3 0 2 1 0 1 1 2		eturn vs. Eastern Kentucky
1 Play 2 Plays 3 Plays 4 Plays 5 Plays 6 Plays 7 Plays 8 Plays 9 Plays 10 Plays 11+ Plays Shortest Drive		0 1 0 3 0 2 1 0 1 1 2 rn Kentucky		eturn vs. Eastern Kentucky
1 Play 2 Plays 3 Plays 4 Plays 5 Plays 6 Plays 7 Plays 8 Plays 9 Plays 10 Plays 11+ Plays Shortest Drive Longest Drive	e by Plays: 2 vs. Easte	0 1 0 3 0 2 1 0 1 1 2 rn Kentucky da		eturn vs. Eastern Kentucky

2016 Purdue Redzone Numbers

Opponent	No.	Pct.	TD	Rush/Pass	FG	Missed FG	Int.	Fumbles	Downs	Half
Eastern Kentucky	4-5	80%	3	3/0	1	0	0	0	1	0
Cincinnati	2-4	50%	2	1/1	0	1	1	0	0	0
Nevada	2-4	50%	1	1/0	1	0	1	1	0	0
Maryland										
Illinois										
lowa										
Nebraska										
Penn State										
Minnesota										
Northwestern										
Wisconsin										
Indiana										
Season Totals	8-13	62%	6	5/1	2	1	2	1	1	0

2016 Opponent Redzone Numbers

Opponent	No.	Pct.	I TD	Rush/Pass	FG	Missed FG	Int.	Fumbles	Downs	Half
Eastern Kentucky Cincinnati	4-5 4-4	80% 100%	3	1/2 1/2	1	0	1 0	0 0	0 0	0 0
Nevada Maryland Illinois Iowa Nebraska Penn State Minnesota Northwestern Wisconsin Indiana	2-4	50%	2	0/2	0	1	0	0	0	1
Season Totals	10-13	77%	8	2/6	2	1	1	0	0	1
57					20			#B	oiler	Up



GAME NOTES - at MARYLAND

2016 Purdue Drive Charts

Opponent	Drives	TD	FG	Missed FG	Punts	Fumbles	Int	Downs	Half	Avg. Start
Eastern Kentucky	15	5	1	1	5	0	1	1	1	Own 36
Cincinnati	12	3	0	1	3	0	5	0	0	Own 25
Nevada	9	3	1	0	1	3	1	0	0	Own 26
Maryland										
Illinois										
lowa										
Nebraska										
Penn State										
Minnesota										
Northwestern										
Wisconsin										
Indiana										
Season Totals	36	11	2	2	9	3	7	1	1	
Scoring on chang	ne of nosses	sion [.] Gel	en Rohin	son 78-vard intercen	tion return					

Scoring on change of possession: Gelen Robinson 78-yard interception return

2016 Opponent Drive Charts

Opponent	Drives	TD	FG	Missed FG	Punts	Fumbles	Int	Downs	Half	Avg. Start
Eastern Kentucky	15	3	1	0	7	1	3	0	0	Own 23
Cincinnati	13	5	1	0	5	0	0	0	2	Own 26
Nevada	10	2	0	1	5	0	0	0	2	Own 35
Maryland										
Illinois										
lowa										
Nebraska										
Penn State										
Minnesota										
Northwestern										
Wisconsin										
Indiana										
Season Totals	38	10	2	1	17	1	3	0	4	
Scoring on chang	je ot posses	sion:								

2016 Scoring Drives

Game	Obtained	Scoring Play	Plays	Yards	ТОР	Score	Quarter	Time
Eastern Kentucky	Kickoff	Jones 3-yd rush	6	64	1:56	7-0	1st	13:04
	Interception	Blough 1-yd rush	4	23	1:38	14-0	1st	10:13
	Punt	De. Yancey 35-yd reception	4	50	1:20	28-8	2nd	10:04
	Punt	Blough 1-yd rush	10	61	3:41	35-18	4th	12:48
	Punt	Dellinger 30-yd field goal	13	66	6:24	38-18	4th	4:56
	Interception	Lankford-Johnson 48-rd rush	2	54	0:17	45-18	4th	4:23
Cincinnati	Kickoff	Young 19-yd reception	9	82	3:28	7-14	2nd	10:30
	Kickoff	Worship 4-yd rush	11	65	3:22	13-31	4th	10:48
	Punt	De. Yancey 36-yd reception	4	80	1:11	20-31	4th	7:21
Nevada	Kickoff	Dellinger 36-yd field goal	15	58	6:50	3-7	2nd	13:10
	Punt	Marshall 48-yd reception	7	80	1:42	10-14	2nd	1:20
	Punt	Jones 5-yd rush	12	49	4:17	17-14	3rd	8:03
	Missed FG	Hopkins 51-yd reception	6	80	2:59	24-14	4th	1:17

Maryland Illinois Iowa Nebraska Penn State Minnesota Northwestern Wisconsin Indiana





GAME NOTES - at MARYLAND

Moving The Chains

					Iniro	a Down Co	onversion	S					
Purdue	3&1	3&2	3&3	3&4	3&5	3&6	3&7	3&8	3&9	3&10	3&11+	Totals	
Conv-Att	8-9	2-4	1-2	2-5	3-7	1-3	2-3	1-3	4-6	2-4	3-3	29-49	
Pct.	80%	33%	50%	50%	50%	33%	50%	0%	67%	50%	100%	59%	
Purdue's Longe	st Third Do	wn Conve	ersion: 15	yards vs. Ci	ncinnati								
Opponents	3&1	3&2	3&3	3&4	3&5	3&6	3&7	3&8	3&9	3&10	3&11+	Totals	
Conv-Att	2-2	7-10	4-8	4-5	4-7	3-4	3-5	2-3	0-3	2-4	1-6	32-56	
Pct.	100%	70%	50%	80%	57%	75%	60%	67%	0%	67%	17%	57%	
Opponent's Lon	nest Third	Down Co	nversion [.]	Nevada 11	vards								

Opponent's Longest Third Down Conversion: Nevada, 11 yards

					Fourt	h Down C	Conversion	ıs				
Purdue	4&1	4&2	4&3	4&4	4&5	4&6	4&7	4&8	4&9	4&10	4&11+	Totals
Conv-Att	2-3	2-2	0-0	0-0	0-0	0-0	0-0	0-0	0-1	0-0	0-0	4-6
Pct.	67%	100%	0%	0%	0%	0%	0%	0%	0%	0%	0%	67%
Purdue's Longe	st Fourth D	own Conv	version: 2	yards, Twic	е							
Opponents	4&1	4&2	4&3	4&4	4&5	4&6	4&7	4&8	4&9	4&10	4&11+	Totals
Conv-Att	1-1	1-1	0-0	0-0	0-0	0-0	0-0	1-1	0-0	0-0	0-0	3-3
Pct.	100%	100%	0%	0%	0%	0%	0%	100%	0%	0%	0%	100%

Opponent's Longest Fourth Down Conversion: Cincinnati, 8 yards

2016 First Downs

<u>Rushing</u>	
Markell Jones	16
David Blough	3
Tario Fuller	3
Richie Worship	2
Brian Lankford-Johnso	n2
David Yancey	
Total	27

Receiving

t Downs	
Total First Downs Markell Jones 18 Domonique Young 13 DeAngelo Yancey 11 Tario Fuller 6 Bilal Marshall 6 Cameron Posey 5 Cole Herdman 4 David Blough 3 Brian Lankford-Johnson 3 Gregory Phillips 2 Richie Worship 2 David Yancey 2 Brycen Hopkins 1 Penalty 3 Total 79	T 9 1 1 1 1 1 1 1 1 1 1 1 1 1 1 1

	Turn	ove	r Table	e (-5)			
Takeaways	Ta				Result	t	
<u>Opponent</u>	Fum.	Int.		TD	FG	Pts.	_
Eastern Kentucky	1	3	4	3	0	21	
Cincinnati	0	0	0	0	0	0	
Nevada	0	0	0	0	0	0	
Maryland							
Illinois							
lowa							
Nebraska							
Penn State							
Minnesota Northwestern							
Wisconsin							
Indiana							
Totals	1	3	4	3	0	21	
Totals		5			0	21	
Giveaways	Gi	iveawa	iys		Result	t	
Giveaways <u>Opponent</u>	Gi Fum.			 TD	-Result FG	t Pts.	
		Int. 1					
Opponent	Fum. 0 0	Int.	Total	TD 1 3	FG	Pts.	
Opponent Eastern Kentucky Cincinnati Nevada	Fum. 0	Int. 1	Total	<u>TD</u>	FG 0	Pts. 7	
Opponent Eastern Kentucky Cincinnati Nevada Maryland	Fum. 0 0	Int. 1 5	Total 1 5	TD 1 3	FG 0 0	Pts. 7 21	
Opponent Eastern Kentucky Cincinnati Nevada Maryland Illinois	Fum. 0 0	Int. 1 5	Total 1 5	TD 1 3	FG 0 0	Pts. 7 21	
Opponent Eastern Kentucky Cincinnati Nevada Maryland Illinois Iowa	Fum. 0 0	Int. 1 5	Total 1 5	TD 1 3	FG 0 0	Pts. 7 21	
Opponent Eastern Kentucky Cincinnati Nevada Maryland Illinois Iowa Nebraska	Fum. 0 0	Int. 1 5	Total 1 5	TD 1 3	FG 0 0	Pts. 7 21	
Opponent Eastern Kentucky Cincinnati Nevada Maryland Illinois Iowa Nebraska Penn State	Fum. 0 0	Int. 1 5	Total 1 5	TD 1 3	FG 0 0	Pts. 7 21	
Opponent Eastern Kentucky Cincinnati Nevada Maryland Illinois Iowa Nebraska Penn State Minnesota	Fum. 0 0	Int. 1 5	Total 1 5	TD 1 3	FG 0 0	Pts. 7 21	
Opponent Eastern Kentucky Cincinnati Nevada Maryland Illinois Iowa Nebraska Penn State Minnesota Northwestern	Fum. 0 0	Int. 1 5	Total 1 5	TD 1 3	FG 0 0	Pts. 7 21	
Opponent Eastern Kentucky Cincinnati Nevada Maryland Illinois Iowa Nebraska Penn State Minnesota Northwestern Wisconsin	Fum. 0 0	Int. 1 5	Total 1 5	TD 1 3	FG 0 0	Pts. 7 21	
Opponent Eastern Kentucky Cincinnati Nevada Maryland Illinois Iowa Nebraska Penn State Minnesota Northwestern	Fum. 0 0	Int. 1 5	Total 1 5	TD 1 3	FG 0 0	Pts. 7 21	

First-And-Goal	
Purdue	Opponent

	ruruue	oppone
Possessions	5	4
Total Scores		4
Touchdowns		4
Rushing		2
	0	
Field Goals		
Missed Field Goals	0	0
Interception		
Fumbles		
Downs		
Clock		
Scoring Pct		
Touchdown Pct		





GAME NOTES - at MARYLAND

2016 Long Plays (20+ Yards)

Rushing (5)	2016 Long Plays (20+ Yards)	
Brian Lankford-Johnson Markell Jones Markell Jones David Blough	48* 23 22 20	vs. Eastern Kentucky vs. Eastern Kentucky vs. Eastern Kentucky vs. Cincinnati
Markell Jones	20	vs. Nevada
Passing (14) David Blough to Brycen Hopkins David Blough to Bilal Marshall David Blough to DeAngelo Yancey David Blough to DeAngelo Yancey David Blough to DeAngelo Yancey David Blough to DeAngelo Yancey David Blough to Cole Herdman David Blough to Cole Herdman David Blough to Cole Herdman David Blough to Cole Hardman David Blough to David Yancey David Blough to Domonique Young David Blough to Domonique Young David Blough to Domonique Young David Blough to DeAngelo Yancey David Blough to Cole Herdman	51* 48* 36* 36 35* 32 27 26 23 22 20 20 20 20 20	vs. Nevada vs. Nevada vs. Cincinnati vs. Cincinnati vs. Eastern Kentucky vs. Cincinnati vs. Eastern Kentucky vs. Cincinnati vs. Eastern Kentucky vs. Cincinnati vs. Cincinnati vs. Cincinnati vs. Nevada vs. Nevada
Returns (6) Gelen Robinson Brian Lankford-Johnson Malik Kimbrough Malik Kimbrough Malik Kimbrough Malik Kimbrough	78* (INT) 45 (KOR) 42 (PR) 36 (KOR) 33 (KOR) 20 (KOR)	vs. Eastern Kentucky vs. Nevada vs. Nevada vs. Eastern Kentucky vs. Eastern Kentucky vs. Nevada

* Denotes scoring play





RUSHING

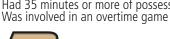
GAME NOTES - at MARYLAND

The Last Time Purdue ...

Had 300 or more yards Had 400 or more yards Had 50 or more aftempts Had four or more TDs Had two players with 100 yards in a game at Illinois, Oct. 4, 2014 (349) at Northwestern, Oct. 26, 2002 (407) vs. Western Michigan, Dec. 27, 2011 (56) vs. Eastern Kentucky, Sept. 3, 2016 (4) vs. Indiana, Nov. 23, 2002 (Brandon Jones, 131 and Joey Harris, 102)

PASSING

vs. Cincinnati, Sept. 10, 2016 (401) vs. Central Michigan, Dec. 26, 2007 (546) vs. Cincinnati, Sept. 10, 2016 (57) vs. Cincinnati, Sept. 10, 2016 (32) vs. Nebraska, Oct. 31, 2015 (4) vs. Cincinnati, Sept. 10, 2016 (5) vs. Cincinnati, Sept. 10, 2016 (5) Had 400 or more yards Had 500 or more yards Had 45 or more attempts Had 30 or more completions Had four or more TDs Threw three interceptions Threw four or more interceptions RECEIVING vs. Cincinnati, Sept. 10, 2016 (Domonique Young, 136 and DeAngelo Yancey, 113) vs. Central Michigan, Dec. 26, 2007 (Dustin Keller, 150; Greg Orton, 136 and Jake Standeford, 112) Had two players with 100 yards in a game Had three or more players with 100 yards in a game **COMBINATION OFFENSE** Had a 200-yard passer and 100-yard rusher in a game vs. Nevada, Sept. 24, 2016 (David Blough, 300 yards passing and Markell Jones, 124 yards rushing) vs. Toledo, Sept. 5, 2009 (Keith Smith, 117 receiving and Ralph Bolden, 234 rushing) Had a 100-yard receiver and a 100-yard rusher in a game **TOTAL OFFENSE** vs. Cincinnati, Sept. 10, 2016 (504) vs. Southeast Missouri, Sept. 17, 2011 (627) vs. Nevada, Sept. 24, 2016 (75) vs. Indiana, Nov. 28, 2015 (94) Had 500 or more yards of total offense Had 600 or more yards of total offense Had 75 or more total plays of offense Had 85 or more total plays of offense SCORING vs. Eastern Kentucky, Sept. 3, 2016 (45) vs. Nebraska, Oct. 31, 2015 (55) at Indiana, Nov. 22, 2008 (62) vs. Cincinnati, Sept. 10, 2016 (38) vs. Indiana, Nov. 28, 2015 (54) vs. Indiana, Nov. 28, 2015 (54) vs. Ohio State, Nov. 2, 2013 (56-0) vs. Southeast Missouri, Sept. 17, 2011 (59-0) Scored 40 or more points Scored 50 or more points Scored 60 or more points Allowed 30 or more points Allowed 40 or more points Allowed 50 or more points Was held scoreless Held opponent scoreless **GIVEAWAYS / TAKEAWAYS** vs. Nebraska, Oct. 31, 2015 vs. Cincinnati, Sept. 10, 2016 (5) vs. Nebraska, Oct. 31, 2015 (5) vs. Nebraska, Oct. 31, 2015 (4) vs. Eastern Kentucky, Sept. 3, 2016 (Gelen Robinson, 78 yards)) vs. Virginia Tech, Sept. 19, 2015 (Danny Ezechukwu, 90 yards) Did not commit a turnover Committed five or more turnovers Recorded five or more takeaways Intercepted four or more passes Returned an interception for a TD Returned a fumble for a TD DEFENSE vs. Indiana State, Sept. 7, 2013 (39) vs. Minnesota, Oct. 10, 2015 (82) vs. Eastern Kentucky, Sept. 1, 2012 (190) vs. Illinois, Nov. 23, 2013 vs. Nevada, Sept. 24, 2016 (5) Held opponent to 50 or fewer rushing yards Held opponent to 100 or fewer passing yards Held opponent to 200 or fewer yards of total offense Scored a safety Recorded five or more sacks SPECIAL TEAMS vs. Northern Illinois. Sept. 19, 2009 (Aaron Valentin, 62 yards) vs. Northern Colorado, Sept. 6, 2008 (Mike Conway, 11 yards) at Penn State, Nov. 16, 2013 (Raheem Mostert, 100 yards) vs. Indiana State, Sept. 7, 2013 (Frankie Williams) at Wisconsin, Oct. 17, 2015 (Anthony Brown) at Iowa, Nov. 21, 2015 (Jake Replogle) at Ohio State, Oct. 20, 2012 (Paul Griggs) vs. Minnesota, Oct. 10, 2015 (Paul Griggs) vs. Indiana, Nov. 28, 2015 (Appleby pass to Anthrop) vs. Indiana, Nov. 28, 2015 (Appleby pass to Anthrop) vs. Indiana, Nov. 22, 2008 vs. Virginia Tech, Sept. 19, 2015 vs. Eastern Kentucky, Sept. 3, 2016 Returned a punt for a touchdown Returned a blocked punt for a touchdown Returned a kickoff for a touchdown Blocked a punt Blocked a field goal Blocked a PAT kick Had a field goal blocked Missed a kicking PAT Scored a 2-point conversion Did not punt Had a punt blocked Recovered an onside kick MISCELLANEOUS vs. Indiana, Nov. 28, 2015 (30) Had 30 or more first downs vs. Marshall, Sept. 29, 2012 (35:07) at Ohio State, Oct. 20, 2012 (L, 22-29) [4-8 all-time in overtime games] Had 35 minutes or more of possession time





#BoilerUp



GAME NOTES - at MARYLAND

The Last Time A Boilermaker ...

RUSHING Markell Jones vs. Nevada, Sept. 24, 2016 (124) Markell Jones at Michigan State, Oct. 3, 2015 (157) Ralph Bolden vs. Toledo, Sept. 5, 2009 (234) Mike Alstott at Indiana, Nov. 24, 1995 (265) Rob Henry at Northwestern, Oct. 9, 2010 (132) Markell Jones vs. Nevada, Sept. 24, 2016 (24) Akeem Hunt at Illinois, Oct. 4, 2014 (30) Akeem Hunt vs. Michigan State, Oct. 11, 2014 (3) Kory Sheets vs. Miami [Ohio], Sept. 9, 2006 (4) David Blough vs. Nebraska, Oct. 31, 2015 (56) Markell Jones at Michigan State, Oct. 3, 2015 (56) Akeem Hunt at Indiana, Nov. 29, 2014 (82) Akeem Hunt at Indiana, Nov. 29, 2014 (82) Rushed for 100 yards or more Rushed for 150 yards or more Rushed for 200 yards or more Rushed for 250 yards or more Quarterback rushed for 100 or more yards Rushed 20 or more times Rushed 30 or more times Rushed 30 of more times Rushed for three TDs Rushed for four or more TDs Had a run of 50 yards or more Had a run of 60 yards or more Had a run of 70 yards or more Had a run of 80 yards or more PASSING David Blough vs. Nevada, Sept. 24, 2016 (300) David Blough vs. Cincinnati, Sept. 10, 2016 (401) Curtis Painter vs. Central Michigan, Dec. 26, 2007 (546) David Blough vs. Cincinnati, Sept. 10, 2016 (57) David Blough vs. Cincinnati, Sept. 10, 2016 (57) David Blough vs. Nevada, Sept. 24, 2016 (21) David Blough vs. Cincinnati, Sept. 10, 2016 (32) David Blough vs. Nebraska, Oct. 31, 2015 (4) Curtis Painter vs. Eastern Illinois, Sept. 8, 2007 (6) David Blough vs. Nevada, Sept. 24, 2016 (51) David Blough vs. Nevada, Sept. 24, 2016 (51) David Blough vs. Nebraska, Oct. 31, 2015 (83) David Blough vs. Cincinnati, Sept. 10, 2016 (5) Passed for 300 or more yards Passed for 400 or more yards Passed for 400 or more yards Passed for 500 or more yards Attempted 40 or more passes Attempted 50 or more passes Completed 20 or more passes Completed 30 or more passes Threw four TDs Threw four FDS Threw five or more TDS Completed a pass of 50 yards or more Completed a pass of 60 yards or more Completed a pass of 70 yards or more Completed a pass of 80 yards or more Threw three or more interceptions RECEIVING DeAngelo Yancey vs. Nevada, Sept. 24, 2016 (7) Danny Anthrop vs. Nebraska, Oct. 31, 2015 (10) Keith Smith vs. Michigan State, Nov. 14, 2009 (15) Domonique Young (136) and DeAngelo Yancey (113) vs. Cincinnati, Sept. 10, 2016 Danny Anthrop at Indiana, Nov. 30, 2013 (151) Selwyn Lymon at Notre Dame, Sept. 30, 2006 (238) DeAngelo Yancey vs. Nebraska, Oct. 31, 2015 (2) Gary Bush vs. Marshall, Sept. 29, 2012 (3) Brycen Hopkins vs. Nevada, Sept. 24, 2016 (51) Domonique Young at Northwestern, Nov. 14, 2015 (68) DeAngelo Yancey vs. Nebraska, Oct. 31, 2015 (83) DeAngelo Yancey vs. Nebraska, Oct. 31, 2015 (83) RECEIVING Caught seven or more passes Caught 10 or more passes Caught 15 or more passes Had 100 or more yards receiving Had 150 or more yards receiving Had 200 or more yards receiving Caught two TDs Caught three or more TDs Caught a pass of 50 yards or more Caught a pass of 60 yards or more Caught a pass of 70 yards or more Caught a pass of 80 yards or more **TOTAL OFFENSE** David Blough vs. Cincinnati, Sept. 10, 2016 (434) Curtis Painter vs. Central Michigan, Dec. 26, 2007 (540) Brandon Kirsch at Michigan State, November 16, 2002 (208 passing, 125 rushing) Had 400 or more yards total offense Had 500 or more yards total offense Had 100 yards both passing and rushing ALL-PURPOSE Had 150 or more all-purpose yards Had 200 or more all-purpose yards Had 250 or more all-purpose yards Markell Jones vs. Eastern Kentucky, Sept. 3, 2016 (169) Raheem Mostert at Minnesota, Oct. 18, 2014 (270) Raheem Mostert at Minnesota, Oct. 18, 2014 (270) SCORING David Blough vs. Nebraska, Oct. 31, 2015 (4 passing, 1 rushing) Curtis Painter vs. Eastern Illinois, Sept. 8, 2007 (6 passing) Accounted for five or more touchdowns Accounted for six or more touchdowns DEFENSE Anthony Brown vs. Nebraska, Oct. 31, 2015 (3) Anthony Brown vs. Nebraska, Oct. 31, 2015 (3) Paul Beery at Wisconsin, Oct. 9, 1976 (4) Ryan Russell vs. Minnesota, Oct. 8, 2011 (2) Jake Replogle (11) and Leroy Clark (10) vs. Indiana, Nov. 28, 2015 Anthony Spencer at Notre Dame, Sept. 30, 2006 (15) Evan Panfil vs. Nevada, Sept. 24, 2016 (2.0) Intercepted two or more passes Intercepted three or more passes Intercepted four or more passes Recovered two or more fumbles Recorded 10 or more tackles Recorded 15 or more tackles Had two or more sacks SPECIAL TEAMS Paul Griggs vs. Western Michigan, Aug. 30, 2014 (13) Carson Wiggs at Indiana, Nov. 26, 2011 (4) Rick Anderson vs. Michigan State, Oct. 25, 1980 (5) Paul Griggs vs. Western Michigan, Aug. 30, 2014 (51) Joe Schopper vs. Indiana, Nov. 28, 2015 (65) Cody Webster vs. Ohio State, Nov. 2, 2013 (73) Jared Armstrong vs. Ohio State, Oct. 6, 2007 (12) Anthony Chambers vs. Penn State, Oct. 11, 2003 (149) Frankie Williams vs. Indiana, Nov. 28, 2015 (128) Scored 10 or more points kicking Kicked four field goals Kicked five or more field goals Kicked a field goal of 50 or more yards Had a punt 60 or more yards Had a punt 70 or more yards Punted 10 or more times Totaled 100 or more punt return yards To<u>taled 100</u> or more kickoff return yards



#BoilerUp



GAME NOTES - at MARYLAND

The Last Time An Opponent ...

The Last Time An Opponent	RUSHING	
Had 300 or more yards Had 50 or more attempts Had four or more TDs		Indiana, Nov. 28, 2015 (309) Indiana, Nov. 28, 2015 (56) Penn State, Nov. 16, 2013 (5)
Had two or more players with 100 yards		', 2015 (Ke'Shawn Vaughn 16-180 and Josh Ferguson 12-133)
Had 300 or more yards Had 400 or more yards Had 50 or more attempts Had 60 or more attempts Had 30 or more completions Threw three or more TDs	PASSING	Indiana, Nov. 28, 2015 (350) Nebraska, Oct. 31, 2015 (407) Bowling Green, Sept. 26, 2015 (59) Marshall, Sept. 29, 2012 (68) Wisconsin, Oct. 17, 2015 (30) vs. Cincinnati, Sept. 10, 2016 (3)
Had two or more players with 100 yards in a game	RECEIVING	Toledo, Sept. 5, 2009 (Stephen Williams, 185, and Eric Page, 128)
Had 500 or more yards total offense Had 600 or more yards total offense Had 80 or more plays	TOTAL OFFENSE	vs. Cincinnati, Sept. 10, 2016 (512) Indiana, Nov. 28, 2015 (659) Eastern Kentucky, Sept. 3, 2016 (84)
Scored 40 or more points Scored 50 or more points	SCORING	Indiana, Nov. 28, 2015 (54) Indiana, Nov. 28, 2015 (54)
Returned an interception for a TD Returned a fumble for a TD	TAKEAWAYS	Minnesota, Oct. 10, 2015 (Jalen Myrick 27 yards) Virginia Tech, Sept. 19, 2015 (Chuck Clark 20 yards)
Scored a safety Held Purdue to 50 or fewer rushing yards Held Purdue to 200 or fewer passing yards Held Purdue to 300 or fewer yards total offense	DEFENSE	Nebraska, Oct. 12, 2013 Indiana, Nov. 30, 2013 (31) Illinois, Nov. 7, 2015 (174) Illinois, Nov. 7, 2015 (263)
Returned a punt for a TD Returned a blocked punt for a TD Returned a kickoff for a TD Punted 10 or more times Missed a kicking PAT Scored a 2-point conversion	SPECIAL TEAMS	Michigan, Nov. 1, 2008 (Martavious Odoms, 73 yards) Virginia Tech, Sept. 19, 2015 (Anthony Shegog15 yards) Northern Illinois, Sept. 28, 2013 (Tommylee Lewis, 99 yards) Northwestern, Oct. 30, 2004 (11) Iowa, Nov. 21, 2015 Eastern Kentucky, Sept. 3, 2016
Had 30 or more first downs Had 35 minutes or more of possession time	MISCELLANEOUS	Indiana, Nov. 28, 2015 (31) Wisconsin, Oct. 17, 2015 (37:46)
Had 100-yard rusher and 100-yard receiver	COMBINED OFFENS Michig	E gan State, Oct. 11, 2014 (Langford 104 rush, Lippett 138 rec.)
Had a 100-yard rusher Had a 300-yard passer Had a 100-yard receiver	INDIVIDUALS	Devine Redding (22-144), Indiana, Nov. 28, 2015 Nate Sudfeld, Indiana, Nov. 28, 2015 (350) Jordan Westerkamp, Nebraska, Oct. 31, 2015 (123)

Had a 100-yard receiver Had 15 or more tackles

Jordan Westerkamp, Nebraska, Oct. 31, 2015 (123) Tiquan Lang, Marshall, Sept. 6, 2015 (17)

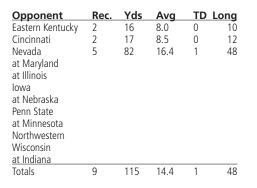






#3 Bilal Marshall ^{5th-Year} Wide Receiver

2016 GAME-BY-GAME RECEIVING STATS





2016 GAME-BY-GAME RECEIVING STATS

Opponent	Rec.	Yds	Avg	TD	Long	Oppo
Eastern Kentucky	8	74	9.3	0	19	Eastern
Cincinnati	9	136	15.1	1	36	Cincinn
Nevada at Maryland at Illinois Iowa at Nebraska Penn State at Minnesota Northwestern Wisconsin at Indiana	3	22	7.3	0	8	Nevada at Mary at Illino lowa at Nebr Penn St at Minn Northw Wiscons at India
	20	222	11 C	1	20	
Totals	20	232	11.6	I	36	Totals





2016 GAME-BY-GAME RECEIVING STATS

Opponent	Rec.	Yds	Avg	TD	Long
Eastern Kentucky	1	35	35.0	1	35
Cincinnati	7	113	16.1	1	36
Nevada	7	78	11.1	0	20
at Maryland					
at Illinois					
lowa					
at Nebraska					
Penn State					
at Minnesota					
Northwestern					
Wisconsin					
at Indiana					
Totals	15	226	15.1	2	36

	Career Receiving Totals						Career Receiving Totals						Career Recei	iving Totals			
Year	Rec	Yds	Avg/C	TD	Long	Year	Rec	Yds	Avg/C	TD	Long	Year	Rec	Yds	Avg/C	TD	Long
2015	7	72	10.3	0	14	2015	21	276	13.1	1	68	2013	32	546	17.1	2	55
2016	9	115	14.4	1	48	2016	17	210	12.4	1	36	2014	12	147	12.2	3	29
Totals	16	187	11.7	1	48	Totals	38	486	12.8	2	68	2015	48	700	14.6	5	83
												2016	15	226	15.1	2	36

Totals

107

1,619

15.1

12

83

Career Highs	Career Highs	Career Highs		
Receptions 5 vs. Nevada, 2016	Receptions	Receptions 11 at Indiana, 2013		
Receiving Yards 82vs. Nevada, 2016	Receiving Yards 136vs. Cincinnati, 2016	Receiving Yards 125at Indiana, 2013		
Long Reception 48vs. Nevada, 2016	Long Reception68at Northwestern, 2015	Long Reception		
TD Receptions 1vs. Nevada, 2016	TD Receptions 1 Twice	TD Receptions 2 vs. Nebraska, 2015		







GAME NOTES - at MARYLAND



#8 Markell Jones Sophomore Running Back

2016 GAME-BY-GAME RUSHING STATS

Opponent	Att	Yds	Avg	TD	Long
Eastern Kentucky	24	145	6.0	1	23
Cincinnati	15	47	3.1	0	20
Nevada	22	124	5.6	1	20
at Maryland					
at Illinois					
lowa					
at Nebraska					
Penn State					
at Minnesota					
Northwestern					
Wisconsin					
at Indiana					
Totals	61	316	5.2	2	23

2016 GAME-BY-GAME RECEIVING STATS

Opponent	Rec.	Yds	Avg	TD I	ong
Eastern Kentucky	4	24	6.0	0	15
Cincinnati	3	2	0.7	0	3
Nevada	1	15	15.0	0	15
at Maryland					
at Illinois					
lowa					
at Nebraska					
Penn State					
at Minnesota					
Northwestern					
Wisconsin					
<u>at Indiana</u>					
Totals	8	41	5.1	0	15

Career Rushing Totals									
Year	Att	Yds	Ăvg/C	TD	Long				
2015	168	875	5.2	10	68				
2016	61	316	5.2	2	23				
Totals	229	1,191	5.2	12	68				
Career Receiving Totals									
Year	Rec	Yds	Avg/C	TD	Long				
2015	34	239	7.0	1	29				
2016	8	41	51	0	15				

Career Receiving lotals									
Year	Rec	Yds	Avg/C	TD	Long				
2015	34	239	7.0	1	29				
2016	8	41	5.1	0	15				
Totals	42	280	6.7	1	29				

Career Highs							
Rushes	24	vs. Eastern Kentucky, 2016					
Rushing Yards	157	at Michigan State, 2015					
Long Rush	68	at Michigan State, 2015					
Rushing TDs	2	Twice					
Receptions	5	Three times					
Receiving Yards	68	at Northwestern, 2015					
Long Reception	29	at Northwestern, 2015					
Receiving TDs	1	vs. Indiana State, 2015					



2016 GAME-BY-GAME RECEIVING STATS

Opponent	Rec.	Yds	Avg	TD	Long	<u>C</u>
Eastern Kentucky	0	0	0.0	0	Ō	Ε
Cincinnati	3	37	12.3	0	15	С
Nevada	0	0	0.0	0	0	Ν
at Maryland						a
at Illinois						a
lowa						lo
at Nebraska						a
Penn State						P
at Minnesota						a
Northwestern						Ν
Wisconsin						V
<u>at Indiana</u>						<u>a</u>
Totals	3	37	12.3	0	15	T

1251	

#11 David Blough Sophomore Quarterback

2016 GAME-BY-GAME RECEIVING STATS

0	C	-+ D -+	V.I.	TD	
<u>Opponent</u>	Cmp-Att-li	nt Pct.	Yds	ΙU	Long
Eastern Kentucky	25-43-1	58.1	245	1	35
Cincinnati	32-57-5	56.1	401	2	36
Nevada	21-30-1	70.0	300	2	51
at Maryland					
at Illinois					
lowa					
at Nebraska					
Penn State					
at Minnesota					
Northwestern					
Wisconsin					
	78-130-7	60.0	9/6	5	51
at Maryland at Illinois Iowa at Nebraska Penn State at Minnesota	78-130-7	60.0	946	2	

Career Receiving Totals						Career Receiving Totals					
	Year	Rec	Yds	Avg/C	TD	Long	Year	Cmp-Att-Int	Pct.	Yds	
	2014	10	151	15.1	0	29	2015	169-293-8	57.7	1.574	
	2015	13	142	10.9	2	62	2016	78-130-7	60.0	946	
	<u>2016</u>	3	37	12.3	0	15	Totals	247-423-15	58.3	2,520	_
	Totals	26	330	12.7	2	62	rotais	217 120 10	5015	2,520	

2014	10	151	15.1	0	29	2015	169-293-8
2015	13	142	10.9	2	62	2016	78-130-7
2016	3	37	12.3	0	15	Totals	247-423-15
Totals	26	330	12.7	2	62	rotais	217 120 10

Career Receiving Totals								
Year	Cmp-Att-Int	Pct.	Yds	TDL	.ong			
2015	169-293-8	57.7	1,574	10	83			
2016	78-130-7	60.0	946	5	51			
Totals	247-423-15	58.3	2,520	15	83			

Career Highs								
Receptions	4	vs. Bowling Green, 2015						
Receiving Yards	92	vs. Bowling Green, 2015						
Long Reception	62	vs. Bowling Green, 2015						
Receiving TDs	1	Twice						

Career Highs							
Completions	32	vs. Cincinnati, 2016					
Attempts	57	vs. Cincinnati, 2016					
 Passing Yards	401	vs. Cincinnati, 2016					
Passing TDs	4	vs. Nebraska, 2015					

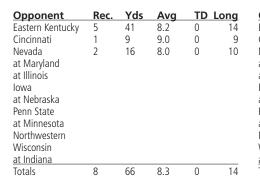


GAME NOTES - at MARYLAND



#18 Cameron Posey 5th-Year Wide Receiver

2016 GAME-BY-GAME RECEIVING STATS





#21 Anthony Mahoungou _{Junior} Wide Receiver

2016 GAME-BY-GAME RECEIVING STATS

Opponent	Rec.	Yds	Avg	TD I	ong
Eastern Kentucky	0	0	0.0	0	0
Cincinnati	0	0	0.0	0	0
Nevada	0	0	0.0	0	0
at Maryland					
at Illinois					
lowa					
at Nebraska					
Penn State					
at Minnesota					
Northwestern					
Wisconsin					
<u>at Indiana</u>					
Totals	0	0	0.0	0	0





2016 GAME-BY-GAME RUSHING STATS

Opponent	Att	Yds	Avg	TD	Long
Eastern Kentucky	2	16	8.0	0	6
Cincinnati	3	5	1.7	0	4
Nevada	4	11	2.9	0	9
at Maryland					
at Illinois					
lowa					
at Nebraska					
Penn State					
at Minnesota					
Northwestern					
Wisconsin					
<u>at Indiana</u>					
Totals	9	32	3.6	0	9

2016 GAME-BY-GAME RECEIVING STATS

Opponent	Rec.	Yds	Avg	TD	Long
Eastern Kentucky	3	32	10.7	0	27
Cincinnati	2	19	9.5	0	13
Nevada	0	0	0.0	0	0
at Maryland					
at Illinois					
lowa					
at Nebraska					
Penn State					
at Minnesota					
Northwestern					
Wisconsin					
<u>at Indiana</u>					
Totals	5	51	10.2	0	27

		Career Rece	iving Totals				C	areer Rece	iving Totals				
Year	Rec	Yds	Avg/C	TD	Long	Year	Rec	Yds	Avg/C	TD	Long	Year	
2013	26	297	11.4	3	44	2015	8	93	11.5	0	24	2016	
2014	19	188	9.9	1	24	2016	0	0	0.0	0	0		
2015	26	255	9.8	1	57	Totals	8	93	11.5	0	24		
2016	8	66	8.3	0	14							Year	
Totals	79	806	10.2	5	57							2016	

Career Rushing Totals											
Year	Att	Yds	Avg/C	TD	Long						
2016	9	32	3.6	0	9						
Career Receiving Totals Year Rec Yds Avg/C TD Long											
2016	5	51	10.2	0	27						

Career Highs	Career Highs	Career Highs
Receptions6 at Penn State, 2013	Receptions 4 at Marshall, 2015	Rushesvs. Nevada, 2016
Receiving Yards 67 vs. Northern Illinois 2013	Receiving Yards 59 at Marshall, 2015	Rushing Yards 16vs. Eastern Kentucky, 2016
Long Reception	Long Reception	Long Rush 9 vs. Nevada, 2016
Receiving TDs 1 Multiple Times		Receptions

Receiving Yards...... 32....vs. Eastern Kentucky, 2016 Long Reception...... 27....vs. Eastern Kentucky, 2016





GAME NOTES - at MARYLAND



#36 Richie Worship R-Freshman Running Back

2016 GAME-BY-GAME RUSHING STATS

Opponent	Att	Yds	Avg	TD	Long
Eastern Kentucky	4	20	5.0	0	9
Cincinnati	1	4	4.0	1	4
Nevada	4	10	2.5	0	4
at Maryland					
at Illinois					
lowa					
at Nebraska					
Penn State					
at Minnesota					
Northwestern					
Wisconsin					
<u>at Indiana</u>					
Totals	9	34	3.8	1	9



#37 Brian Lankford-Johnson Freshman Running Back

2016 GAME-BY-GAME RUSHING STATS

Opponent Eastern Kentucky Cincinnati Nevada	Att 4 0 5	Yds 56 0 5	Avg 14.5 0.0 1.0	TD 1 0 0	Long 48 0 9
at Maryland at Illinois Iowa at Nebraska Penn State at Minnesota Northwestern Wisconsin at Indiana					
Totals	9	61	6.8	1	48



#80 Jarrett Burgess Sophomore Wide Receiver

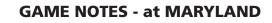
2016 GAME-BY-GAME RECEIVING STATS

Opponent	Rec.	Yds	Avq	TD Lo	ng
Eastern Kentucky	1	4	4.0	0	4
Cincinnati	1	3	3.0	0	3
Nevada	Injured	I - DNP			
at Maryland					
at Illinois					
lowa					
at Nebraska					
Penn State					
at Minnesota					
Northwestern					
Wisconsin					
<u>at Indiana</u>					
Totals	2	7	3.5	0	4

Career Rushing Totals					Career Rushing Totals					Career Receiving Totals							
Year	Att	Yds	Ävg/C	TD	Long	Year	Att	Yds	Ävg/C	TD	Long	Year	Rec	Yds	Avg/C	TD	Long
2016	9	34	3.8	1	9	2016	9	61	6.8	1	48	2015	0	20	0.0	0	0
												2016	2	7	3.5	0	4
												Totals	2	27	13.5	0	4

Career Highs	Career Highs	Career Highs
Rushes 4 Twice	Rushes 5 5 vs. Nevada, 2016	Receptions 1
Rushing Yards 20vs. Eastern Kentucky, 2016	Rushing Yards 56vs. Eastern Kentucky, 2016	Receiving Yards
Long Rush 9 vs. Eastern Kentucky, 2016	Long Rush	Long Reception 4vs. Eastern Kentucky, 2016
Rushing TDs 1 vs. Cincinnati, 2016	Rushing TDs 1vs. Eastern Kentucky, 2016	







#88 Cole Herdman Sophomore Tight End

2016 GAME-BY-GAME RECEIVING STATS

Opponent	Rec.	Yds	Avg	TD Lo	ong
Eastern Kentucky	1	22	22.0	0	22
Cincinnati	3	36	12.0	0	26
Nevada	1	20	20.0	0	20
at Maryland					
at Illinois					
lowa					
at Nebraska					
Penn State					
at Minnesota					
Northwestern					
Wisconsin					
at Indiana	-	70	15.0	0	26
Totals	5	78	15.6	0	26



#89 Brycen Hopkins R-Freshman Tight End

2016 GAME-BY-GAME RECEIVING STATS

Opponent	Rec.	Yds	Avg	TD I	Long
Eastern Kentucky	0	0	0.0	0	Ō
Cincinnati	0	0	0.0	0	0
Nevada	1	51	51.0	1	51
at Maryland					
at Illinois					
lowa					
at Nebraska					
Penn State					
at Minnesota					
Northwestern					
Wisconsin					
<u>at Indiana</u>					
Totals	1	51	51.0	1	51

Career Receiving Totals						Career Receiving Totals					
Year	Rec	Yds	Avg/C	TD	Long	Year	Rec	Yds	Avg/C	TD	Long
2015	18	139	7.7	2	13	2016	1	51	51.0	1	51
2016	5	78	15.6	0	26						
Totals	23	217	9.4	2	26						

Career High	IS	Care	er Highs
Receptions 3	. vs. Cincinnati, 2016	Receptions 1	vs. Nevada, 2016
Receiving Yards 36	. vs. Cincinnati, 2016	Receiving Yards 51	vs. Nevada, 2016
Long Reception 26	. vs. Cincinnati, 2016	Long Reception 51	vs. Nevada, 2016
Receiving TDs 1	Twice	TD Receptions 1	vs. Nevada, 2016





2016 GAME-BY-GAME STATS

GAME NOTES - at MARYLAND



#1 Brandon Roberts Sophomore Safety

2016 GAME-BY-GAME STATS

Opponent	U-A-T	TFL	Sacks	Misc.
Eastern Kentucky	4-2-6	0.0	0.0	-
Cincinnati	3-0-3	0.0	0.0	-
Nevada	5-0-5	0.0	0.0	-
at Maryland				
at Illinois				
lowa				
at Nebraska				
Penn State				
at Minnesota				
Northwestern				
Wisconsin				
<u>at Indiana</u>				
Totals	12-2-14	0.0	0.0	-



#2 Da'Wan Hunte _{Junior} Cornerback



#3 Leroy Clark Senior Safety

2016 GAME-BY-GAME STATS

Opponent	U-A-T	TFL	Sacks	Misc.	Opponent	U-A-T	TFL	Sacks	Misc.
Eastern Kentucky	Injured -	DNP			Eastern Kentucky	4-1-5	0.0	0.0	INT
Cincinnati	Injured - DNP			Cincinnati	2-4-6	1.0	0.0	-	
Nevada at Maryland at Illinois lowa at Nebraska Penn State at Minnesota Northwestern Wisconsin a lo fing	6-2-8	1.0	0.0	-	Nevada at Maryland at Illinois Iowa at Nebraska Penn State at Minnesota Northwestern Wisconsin	3-1-4	0.5	0.0	-
at Indiana					at Indiana				INT
Totals	6-2-8	1.0	0.0	-	Totals	9-6-15	1.5	0	.0

	Career Totals					Career Totals					Career Totals					
Year	U-A-T	TFL	Sacks	Misc	Year	U-A-T	TFL	Sacks	Misc	Year	U-A-T	TFL	Sacks	Misc		
2015	26-10-36	1.0	0.0	INT	2014	1-1-2	0.0	0.0	-	2013	13-4-17	0.0	0.0	-		
2016	12-2-14	0.0	0.0	-	2015	10-8-18	2.5	2.0	FF	2014	15-10-25	1.0	0.0	PBU		
Totals	38-12-50	1.0	0.0	INT	2016	6-2-8	1.0	0.0	-	2015	54-34-88	1.0	0.0	2 INT, 9 PBU		
					Totals	17-11-28	3.5	2.0	FF	2016	9-6-15	1.5	0.0	INT		
										Totals	91-54-145	3.5	0.0	3 INT, 10 PBU		

Career Highs	Career Highs	Career Highs
Total Tackles	· · · · · · · · · · · · · · · · · · ·	
·····	Solo Tackles 6vs. Nevada, 2016 Tackles for Loss 1.5vs. Virginia Tech, 2015	
Sacks	SacksTwice	Sacks
PBUs	PBUs	PBUsTwice







#4 Ja'Whaun Bentley _{Junior} Linebacker

2016 GAME-BY-GAME STATS

Opponent	U-A-T	TFL	Sacks	Misc.
Eastern Kentucky	3-6-9	0.0	0.0	-
Cincinnati	5-3-8	0.0	0.0	PBU
Nevada	6-1-7	2.0	0.0	-
at Maryland				
at Illinois				
lowa				
at Nebraska				
Penn State				
at Minnesota				
Northwestern				
Wisconsin				
at Indiana				
Totals	14-10-24	2.0	0.0	PBU



Opponent Eastern Kentucky

Cincinnati Nevada

at Maryland at Illinois Iowa at Nebraska Penn State at Minnesota Northwestern Wisconsin at Indiana

Totals

#6 Myles Norwood _{Junior} Cornerback

2016 GAME-BY-GAME STATS

U-A-T 4-3-7 6-0-6

3-0-3

13-3-16



#7 Robert Gregory ^{5th-Year} Safety

2016 GAME-BY-GAME STATS

TFL	Sacks	Misc.	Opponent	U-A-T	TFL	Sacks	Misc.
0.0	0.0	-	Eastern Kentucky	2-2-4	0.0	0.0	-
0.0	0.0	-	Cincinnati	1-0-1	0.0	0.0	-
0.0	0.0	2 PBU	Nevada at Maryland at Illinois Iowa at Nebraska Penn State at Minnesota Northwestern Wisconsin at Indiana	0-0-0	0.0	0.0	-
0.0	0.0	2 PBU	Totals	3-2-5	0.0	0.0	-

	Career Totals					Career Totals				Career Totals					
Year	U-A-T	TFL	Sacks	Misc	Year	U-A-T	TFL	Sacks	Misc	Year	U-A-T	TFL	Sacks	Misc	
2014	43-33-76	3.5	0.0	PBU	2014	1-1-2	0.0	0.0	-	2014	2-0-2	0.0	0.0	FR	
2015	26-23-49	7.5	0.0	2 PBU	2015	1-3-4	0.0	0.0	-	2015	30-20-50	0.0	0.0	INT, FR	
2016	14-10-24	2.0	0.0	PBU	2016	13-3-16	0.0	0.0		2016	3-2-5	0.0	0.0		
Totals	83-66-149	13.0	0.0	4 PBU	Totals	15-7-22	0.0	0.0	-	Totals	35-22-57	0.0	0.0	INT, 2 FR	

Career Highs		Career Highs					
Total Tackles	Total Tackles	Total Tackles					
Solo Tackles	Solo Tackles 6 vs. Cincinnati, 2016	Solo Tackles					
Tackles for Loss	Tackles for Loss	Tackles for Loss					
Sacks	Sacks	Sacks					
PBUs 2 vs. Bowling Green, 2015	PBUsvs. Nevada, 2016	PBUs					





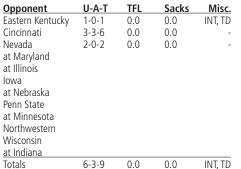
2016 GAME-BY-GAME STATS

GAME NOTES - at MARYLAND



#13 Gelen Robinson Junior **Defensive End**

2016 GAME-BY-GAME STATS





#18 Eddy Wilson Sophomore Defensive Tackle



#21 Markus Bailey R-Freshman Linebacker

2016 GAME-BY-GAME STATS

-A-T	TFL	Sacks	Misc.	Opponent	U-A-T	TFL	Sacks	Misc.	Opponent	U-A-T	TFL	Sacks	Misc.
0-1	0.0	0.0	INT, TD	Eastern Kentucky	2-3-5	0.5	0.0	FR	Eastern Kentucky	3-1-4	0.0	0.0	-
3-6	0.0	0.0	-	Cincinnati	1-0-1	0.0	0.0	-	Cincinnati	7-2-9	0.0	0.0	-
0-2	0.0	0.0	-	Nevada at Maryland at Illinois Iowa at Nebraska Penn State at Minnesota Northwestern Wisconsin at Indiana	1-1-2	1.5	1.5	-	Nevada at Maryland at Illinois Iowa at Nebraska Penn State at Minnesota Northwestern Wisconsin at Indiana	3-0-3	0.0	0.0	PBU
3-9	0.0	0.0	INT, TD	Totals	4-4-8	2.0	1.5	FR	Totals	13-3-16	0.0	0.0	PBU

Career Totals					Career Totals				Career Totals					
Year	U-A-T	TFL	Sacks	Misc	Year	U-A-T	TFL	Sacks	Misc	Year	U-A-T	TFL	Sacks	Misc
2014	14-6-20	4.0	2.0	-	2015	4-6-10	0.0	0.0	PBU	2015	9-3-12	0.0	0.0	PBU
2015	17-15-32	9.0	1.5	FF	2016	4-4-8	2.0	1.5	FR	<u>2016</u>	13-3-16	0.0	0.0	PBU
2016	6-3-9	0.0	0.0	INT, TD	Totals	8-10-18	2.0	1.5	PBU, FR	Totals	22-6-28	0.0	0.0	2 PBU
Totals	37-24-61	13.0	3.5	FF, INT, TD										

Career Highs	Career Highs	Career Highs					
Total Tackles 6 vs. Cincinnati, 2016	Total Tackles 5 vs. Eastern Kentucky, 2016	Total Tackles 9 vs. Cincinnati, 2016					
Solo Tackles	Solo Tackles	Solo Tackles					
Tackles for Loss	Tackles for Loss 2.0vs. Nevada, 2016	Tackles for Loss					
Sacks Multiple Times	Sacksvs. Nevada, 2016	Sacks					
PBUs	PBUs	PBUs Twice					





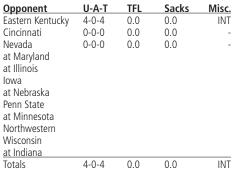
2016 GAME-BY-GAME STATS

GAME NOTES - at MARYLAND



#23 Josh Hayes Freshman Cornerback

2016 GAME-BY-GAME STATS





#24 Tim Cason Sophomore Cornerback





2016 GAME-BY-GAME STATS

	U-A-T	TFL	Sacks	Misc.	Opponent	U-A-T	TFL	Sacks	Misc.	Opponent	U-A-T	TFL	Sacks	Misc.
<γ	4-0-4	0.0	0.0	INT	Eastern Kentucky	3-1-4	0.0	0.0	-	Eastern Kentucky	3-1-4	0.0	0.0	-
	0-0-0	0.0	0.0	-	Cincinnati	3-1-4	0.0	0.0	PBU	Cincinnati	4-2-6	0.0	0.0	-
	0-0-0	0.0	0.0	-	Nevada at Maryland at Illinois Iowa at Nebraska Penn State at Minnesota Northwestern Wisconsin	2-1-3	0.0	0.0	_	Nevada at Maryland at Illinois Iowa at Nebraska Penn State at Minnesota Northwestern Wisconsin	4-0-4	0.0	0.0	-
					at Indiana					at Indiana				
	4-0-4	0.0	0.0	INT	Totals	8-3-11	0.0	0.0	PBU	Totals	11-3-14	0.0	0.0	-

Career Totals					Career Totals					Career Totals				
Year	U-A-T	TFL	Sacks	Misc	Year	U-A-T	TFL	Sacks	Misc	Year	U-A-T	TFL	Sacks	Misc
2016	4-0-4	0.0	0.0	INT	2015	2-2-4	0.0	0.0	-	2016	11-3-14	0.0	0.0	-
					2016	8-3-11	0.0	0.0	PBU					
					Totals	10-5-15	0.0	0.0	PBU					

Career Highs	Career Highs	Career Highs
Total Tackles	Total Tackles 4	Total Tackles 6vs. Cincinnati, 2016
Solo Tackles 4vs. Eastern Kentucky, 2016 Tackles for Loss Sacks PBUs.	Solo Tackles	Solo Tackles 4 Twice Tackles for Loss Sacks PBUs





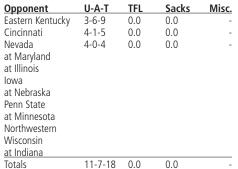


GAME NOTES - at MARYLAND



#36 Danny Ezechukwu Junior Linebacker

2016 GAME-BY-GAME STATS





#42 Andy Garcia 5th-Year Linebacker





#45 Austin Larkin Junior **Defensive End**

2016 GAME-BY-GAME STATS

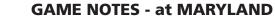
ent	U-A-T	TFL	Sacks	Misc.	Opponent	U-A-T	TFL	Sacks	Misc.	Opponent	U-A-T	TFL	Sacks	Misc.
Kentucky	3-6-9	0.0	0.0	-	Eastern Kentucky	0-0-0	0.0	0.0	-	Eastern Kentucky	Injured -	DNP		
ati	4-1-5	0.0	0.0	-	Cincinnati	1-0-1	1.0	1.0	-	Cincinnati	Injured -	DNP		
l	4-0-4	0.0	0.0	-	Nevada	0-0-0	0.0	0.0	-	Nevada	1-0-1	1.0	1.0	-
/land					at Maryland					at Maryland				
is					at Illinois					at Illinois				
					lowa					lowa				
aska					at Nebraska					at Nebraska				
ate					Penn State					Penn State				
nesota					at Minnesota					at Minnesota				
restern					Northwestern					Northwestern				
sin					Wisconsin					Wisconsin				
ina					<u>at Indiana</u>					at Indiana				
	11-7-18	0.0	0.0	-	Totals	1-0-1	1.0	1.0	-	Totals	1-0-1	1.0	1.0	-

Career Totals						Career Totals					Career Totals				
Year	U-A-T	TFL	Sack	s Misc	Year	U-A-T	TFL	Sacks	Misc	Year	U-A-T	TFL	Sacks	Misc	
2014	27-16-43	3.0	1.5	PBU, INT, FF	2013	11-3-14	0.0	0.0	INT	2016	1-0-1	1.0	1.0	-	
2015	40-39-79	2.0	1.0	FR, TD, FF, 2 PBU, INT	2014	1-5-6	0.0	0.0	FF						
2016	11-7-18	0.0	0.0	-	2015	34-29-63	4.0	1.0	FR, 3 PBU						
Totals	78-62-140	5.0	2.5	3 PBU, 2 INT, 2 FF,	2016	1-0-1	1.0	1.0							
				FR, TD	Totals	47-37-84	5.0	2.0 I	NT, FR, FF, 3 PBU						

Career Highs	Career Highs	Career Highs
Total Tackles 12 at Nebraska, 2014	Total Tackles11at Michigan State, 2015	Total Tackles 1 vs. Nevada, 2016
Solo Tackles	Solo Tackles	Solo Tackles 1 vs. Nevada, 2016
Tackles for Loss	Tackles for Loss	Tackles for Loss 1.0vs. Nevada, 2016
Sacksvs. Minnesota, 2015	Sacks Twice	Sacksvs. Nevada, 2016
PBUsTwice	PBUs Multiple Times	PBUs



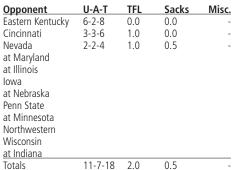






#54 Jake Replogle _{Senior} Defensive Tackle

2016 GAME-BY-GAME STATS





2016 GAME-BY-GAME STATS

#66 Alex Criddle Freshman Defensive Tackle



#95 Evan Panfil ^{Senior} Defensive End

2016 GAME-BY-GAME STATS

acks	Misc.	Opponent	U-A-T	TFL	Sacks	Misc.	Opponent	U-A-T	TFL	Sacks	Misc.
.0	-	Eastern Kentucky	0-1-1	0.0	0.0	-	Eastern Kentucky	0-3-3	0.5	0.0	-
.0	-	Cincinnati	0-0-0	0.0	0.0	-	Cincinnati	1-1-2	0.0	0.0	-
.5	-	Nevada	0-0-0	0.0	0.0	-	Nevada	5-0-5	4.0	2.0	-
		at Maryland at Illinois Iowa at Nebraska					at Maryland at Illinois lowa at Nebraska				
		Penn State at Minnesota Northwestern					Penn State at Minnesota Northwestern				
		Wisconsin at Indiana					Wisconsin at Indiana				
.5	-	Totals	0-1-1	0.0	0.0	-	Totals	6-4-10	4.5	2.0	-

	(Career T	otals				Career T	otals				Career T	otals	
Year	U-A-T	TFL	Sacks	Misc	Year	U-A-T	TFL	Sacks	Misc	Year	U-A-T	TFL	Sacks	Misc
2013	11-2-13	1.0	0.0	-	2016	0-1-1	0.0	0.0	-	2013	5-0-5	1.0	0.0	-
2014	27-13-40	10.5	3.0	PBU						2014	5-4-9	1.0	0.0	-
2015	34-26-60	14.0	2.0	2 PBU, FF						2015	15-15-30	6.5	4.0	FF
2016	11-7-18	2.0	0.5	-						2016	6-4-10	4.5	2.0	-
Totals	81-46-127	27.5	5.5	3 PBU, FF						Totals	31-23-54	13.0	6.0	FF

Career Highs	Career Highs	Career Highs
Total Tackles 11 vs. Indiana, 2015	Total Tackles 1vs. Eastern Kentucky, 2016	Total Tackles 5 5
Solo Tackles 6 vs. Eastern Kentucky, 2016	Solo Tackles	Solo Tackles 5 vs. Nevada, 2016
Tackles for Loss	Tackles for Loss	Tackles for Loss 4.0 vs. Nevada, 2016
Sacksat Iowa, 2015	Sacks	Sacksvs. Nevada, 2016
PBUsMultiple Times	PBUs	PBUs

57



2016 NUMERICAL ROSTER

No.	Name	CI.	Pos.	Ht.	Wt.	Hometown (High School/Previous College)
1	** D.J. Knox	Jr.	RB	5-7	206	Fairburn, Ga. (Creekside)
1	* Brandon Roberts	So.	NB-S	5-11	198	Naylor, Ga. (Lowndes)
2	** Da'Wan Hunte	Jr.	CB	5-9	188	Miami, Fla. (Miami Central)
2	Elijah Sindelar	R-Fr.	QB	6-4	226	Princeton, Ky. (Caldwell County)
3	*** Leroy Clark	Sr.	S	5-10	197	Miami, Fla. (Archbishop Carroll)
3	** Bilal Marshall	5th	WR	6-2	201	Miami, Fla. (Dade Christian)
4	** Ja'Whaun Bentley	Jr.	LB	6-2	250	Glenarden, Md. (DeMatha Catholic)
5	** Austin Logan	Sr.	S	6-0	200	Tallahassee, Fla. (Florida)
5	* Domonique Young	Sr.	WR	6-3	215	Los Angeles, Calif. (Cerritos College)
6	** Myles Norwood	Jr.	CB	6-0	174	Arlington, Texas (Grace Prep)
7	*** Robert Gregory	5th	S	6-1	225	Chicago, III. (Simeon)
7	*** DeAngelo Yancey	Sr.	WR	6-2	205	Atlanta, Ga. (Mays)
8	Kamal Hardy	Jr.	CB	6-0	190	Pembroke Pines, Fla. (Monroe College)
8	* Markell Jones	So.	RB	5-11	210	Columbus, Ind. (Columbus East)
9	Malik Kimbrough	Jr.	RB	6-0	172	San Jacinto, Calif. (Southwestern JC)
9	Lorenzo Neal	Fr.	DT	6-2	345	Houston, Texas (Saint Thomas)
10	Mike Little	R-Fr.	CB	6-0	175	Newhall, Calif. (Notre Dame)
10	** Gregory Phillips	Jr.	WR	6-0	201	Lithonia, Ga. (Arabia Mountain)
11	* David Blough	So.	QB	6-1	200	Carrollton, Texas (Creekview)
11	* Antoine Miles	Jr.	DE	6-3	248	Canton, Ohio (McKinely)
12	Jared Sparks	Fr.	QB	6-1	200	Geismar, La. (Dutchtown)
13	** Gelen Robinson	Jr.	DE	6-1	275	Schererville, Ind. (Lake Central)
13	Terrance Landers	Fr.	WR	6-4	200	Dayton, Ohio (Paul L. Dunbar)
14	Danny Carrollo	Fr.	QB	6-1	210	Lake Forest, III. (Lake Forest)
14	Tim Faison	R-Fr.	DE	6-2	211	Tallahassee, Fla. (Amos P. Godby)
15	Andy Chelf	R-Fr.	S	6-0	195	Southlake, Texas (Southlake Carroll)
16	** Garrett Hudson	Jr.	LB	6-2	245	Tallahassee, Fla. (North Florida Christian)
17	Fred Brown	R-Fr.	DT	6-1	272	Boutte, La. (Hahnville)
17	David Day	R-Fr.	CB	5-9	182	Indianapolis, Ind. (North Central)
18	*** Cameron Posey	5th	WR	6-1	192	Boca Raton, Fla. (American Heritage)
18	* Eddy Wilson	So.	DT	6-4	300	Pontiac, Mich. (West Bloomfield)
19	Aaron Banks	So.	QB	6-4	210	Indianapolis, Ind. (Brebeuf)
19	** Dezwan Polk-Campbell	Jr.	LB	6-3	220	Columbus, Ohio (Whetstone)
20	Benaiah Franklin	Fr.	WR	6-1	205	Marietta, Ga. (Wheeler)
20	* David Rose	R-Fr.	CB	6-0	180	Temple Hills, Md. (Potomac)
21	* Markus Bailey	R-Fr.	LB	6-1	235	Columbus, Ohio (Hilliard Davidson)
21	* Anthony Mahoungou	Jr.	WR	6-3	210	Paris, France (West Hills College)
22	Sawyer Dawson	R-Fr.	LB	6-1 5-9	235	Lakeland, Fla. (Plant City)
22 23	Jack Wegher ** Kevante Green	Fr. Jr.	RB RB	5-9 5-9	205 225	Sioux City, S.D. (IMG Academy)
23	Josh Hayes	Fr.	СВ	6-0	181	McDonough, Ga. (Eagle's Landing Christian) Indianapolis, Ind. (Pike)
23 24	* Tim Cason	So.	CB	5-11	195	Clarkston, Mich. (Clarkston)
24	Antonio Blackmon	So.	CB	6-0	195	Fort Wayne, Ind. (Bishop Dwenger)
25	Tario Fuller	30. R-Fr.	RB	6-0	191	Sugar Hill, Ga. (Lanier)
26	C.J. Parker	Fr.	S	6-2	205	Menifee, Calif. (Mount San Jacinto College)
27	Navon Mosley	Fr.	S	6-0	181	West Bloomfield, Mich. (West Bloomfield)
28	Brandon Shuman	Fr.	CB	5-11	162	Miami, Fla. (Gulliver Prep)
28	** David Yancey	Jr.	RB	5-10	220	Schererville, Ind. (Lake Central)
29	*** Jimmy Herman	5th	LB	6-4	230	Carmel, Ind. (Carmel)
31	* Joe Schopper	So.	P	6-0	196	Indianapolis, Ind. (Cathedral)
32	** Evan Pulliam	5th	LB	6-2	225	Indianapolis, Ind. (Cathedral)
33	Jackson Anthrop	Fr.	WR	5-11	180	West Lafayette, Ind. (Central Catholic)
33	Simeon Smiley	Fr.	CB	6-0	197	Pensacola, Fla, (Pensacola Catholic)
35	Wes Cook	Jr.	S	5-10	197	Westminster, Md. (East Carolina)
36	** Danny Ezechukwu	Jr.	LB	6-2	240	Lithonia, Ga. (Arabia Mountain)
36	Richie Worship	R-Fr.	RB	6-1	245	Cleveland, Ohio (Valley Forge)
37	Brian Lankford-Johnson	Fr.	RB	6-0	195	St. Paul, Minn. (Palm Bay (Fla.))
38	Brennan Thieneman	Fr.	S	6-1	190	Noblesville, Ind. (Guerin Catholic)
40	Ronnie Hill	R-Fr.	S	6-0	185	Indianapolis, Ind. (Cathedral)
41	Jacob Thieneman	So.	S	6-0	205	Noblesville, Ind. (Guerin Catholic)
42	*** Andy James Garcia	5th	LB	6-0	223	Miami, Fla. (Hialeah)
43	Myles Homan	R-Fr.	К	6-1	220	Cincinnati, Ohio (St. Xavier)
44	Anthony Watts	Fr.	DT	6-4	294	Houston, Texas (Jack Yates)

No.	Name	CI.	Pos.	Ht.	Wt.	Hometown (High School/Previous College)
45	Lane Beeler	So.	RB	5-10	226	Westpoint, Ind. (McCutcheon)
45	Austin Larkin	Jr.	DE	6-3	259	University City, Mo. (City College of San Francisco)
46	* Race Johnson	Jr.	CB	5-11	189	Carmel, Ind. (Carmel)
47	* Shayne Henley	Sr.	DE	6-3	250	Simi Valley, Calif. (Moorpark College)
48	Ryan Sadkowski	So.	LS	5-11	260	Glen Ellyn, Ill. (Glenbard South)
48	Rob Simmons	Jr.	DE	6-6	215	Philadelphia, Pa. (Valley Forge Military Academy)
49	Mike Zeigler	So.	DE	6-4	253	Springfield, III (Southern Illinois)
50	Keiwan Jones	So.	DT	6-2	267	Ocala, Fla. (Dunnellon)
50	Bearooz Yacoobi	So.	OL	6-5	293	Dearborn, Mich. (Dearborn)
51	Bryce Brown	Fr.	OL	6-1	268	Evansville, Ind. (Evansville North)
52	Tanner Hawthorne	Fr.	OT	6-6	275	Glendale, Ariz. (Centennial)
53	* Kirk Barron	So.	C-G	6-2	300	Mishawaka, Ind. (Marian)
54	*** Jake Replogle	Jr.	DT	6-5	289	Centerville, Ohio (Centerville)
55	* Ryan DeBusk	5th	RE	6-1	274	Atascadero, Calif. (Atascadero)
55	Michael Mendez	R-Fr.	OL	6-4	305	Los Fresnos, Texas (Los Fresnos)
56	Wyatt Cook	R-Fr.	DE	6-2	240	Westminster, Md. (McDonogh School)
57	Semisi Fakasiieki	Fr.	LB	6-3	250	Compton, Calif. (Dominguez)
58	Emilio Appolloni	Fr.	OT	6-9	280	Martins Ferry, Ohio (Martins Farry)
59	Langston Newton	5th	DT	6-3	278	Indianapolis, Ind. (Kentucky)
60	Eric Swingler	So.	OL	6-5	305	Munster, Ind. (Munster)
64	* Johnny Daniels	Jr.	OL	6-3	301	Chicago, Ill. (Foreman)
65	* Ben Makowski	So.	LS	6-2	252	Osceola, Ind. (Penn)
66	** Cameron Cermin	50. 5th	OT	6-5	323	College Station, Texas (A&M Consolidated)
66	Alex Criddle	Fr.	DT	6-4	309	Broken Arrow, Okla. (Thomas Edison Academy)
68	Peyton Truitt	R-Fr.	OL	6-5	296	West Lafayette, Ind. (West Lafayette)
70	*** Jordan Roos	5th	OG	6-4	301	Celina, Texas (Celina)
70	Sam Loebig	Fr.	OL	6-3	290	Bethesda, Md. (Bethesda-Chevy Chase)
72	*** Jason King	5th	OG	6-4	310	Little Rock, Ark. (Pulaski Academy)
73	Ryan Flaherty	Fr.	OL	6-5	300	New Carlisle, Ind. (New Prairie)
74	* Martesse Patterson	So.	OL	6-3	340	Columbus, Ohio (Marion-Franklin)
75	Jalen Neal	30. Jr.	OL	6-8	315	Tempe, Ariz. (Scottsdale Community College)
75		Fr.	OL	6-2	290	Noblesville, Ind. (Noblesville)
78	Eric Ferguson Grant Hermanns	Fr.	OL	6-2 6-7	290	Albuquerque, N.M. (Rio Rancho)
79	Matt McCann	R-Fr.	OL	6-6	314	
80		So.	WR	6-2	218	Fishers, Ind. (Bishop Chatard)
82	* Jarrett Burgess Wade Buckman	50. Fr.	TE	6-2 6-6	218	Miami, Fla. (Florida Christian) Holland, Mich. (Holland)
						, , , ,
83 84	Malcolm Dotson Jess Trussell	R-Fr. R-Fr.	WR TE	6-2 6-6	200 240	Indianapolis, Ind. (Cathedral)
85	J.D. Dellinger	Fr.	K	6-2	240 190	Arlington, Texas (James Martin) Charlotte, N.C. (Charlotte County Day)
88	0		TE	6-2 6-4		
	* Cole Herdman	So.			251	Leesburg, Va. (Flint Hill)
89	Brycen Hopkins	R-Fr.	TE	6-5	239	Nashville, Tenn. (Ensworth)
90 01	Will Colmery	So.	DT	6-5	288	Western Springs, Ill. (Nazareth Academy) Mooresville, N.C. (Mooresville)
91 05	Chazmyn Turner	R-Fr.	DE	6-5	237	
95 06	*** Evan Panfil	Sr.	DE	6-5	270	New Lenox, Ill. (Lincoln Way Central)
96	Jake Herr	R-Fr.	Р	6-5	220	Carmel, Ind. (Carmel)
97	Nelson Arent	Fr.	LS	6-2	220	Nashville, Tenn. (Hillwood)
	* denotes letters earned.	CI. deno	tes athletic e	engibility.		

Head Coach: Darrell Hazell

Assistant Coaches: Ross Els (Defensive Coordinator/Safeties), Terry Malone (Offensive Coordinator/Tight Ends), Marcus Freeman (Co-Defensive Coordinator/Linebackers), Darrell Funk (Offensive Line), Taver Johnson (Defensive Backs), Tim Lester (Quarterbacks), Randy Melvin (Defensive Line), Gerad Parker (Wide Receivers), DeAndre Smith (Running Backs)

Offensive Graduate Assistant Coaches: JMichael Jonard, Justin Sinz / Defensive Graduate Assistants: Joe Montag, Sean Robinson Director of Football Operations: Andrew Warsaw

Director of Player Personnel: Mike Waugh